

GENERAL PURPOSE ENGINE

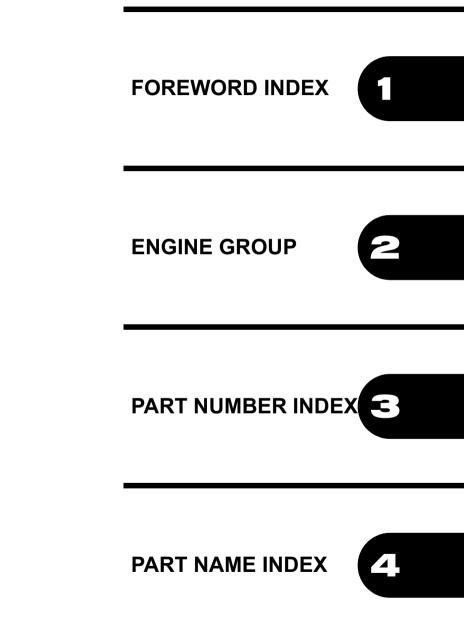


GXV160H2



© Honda Motor Co., Ltd. 2005

13Z1V402



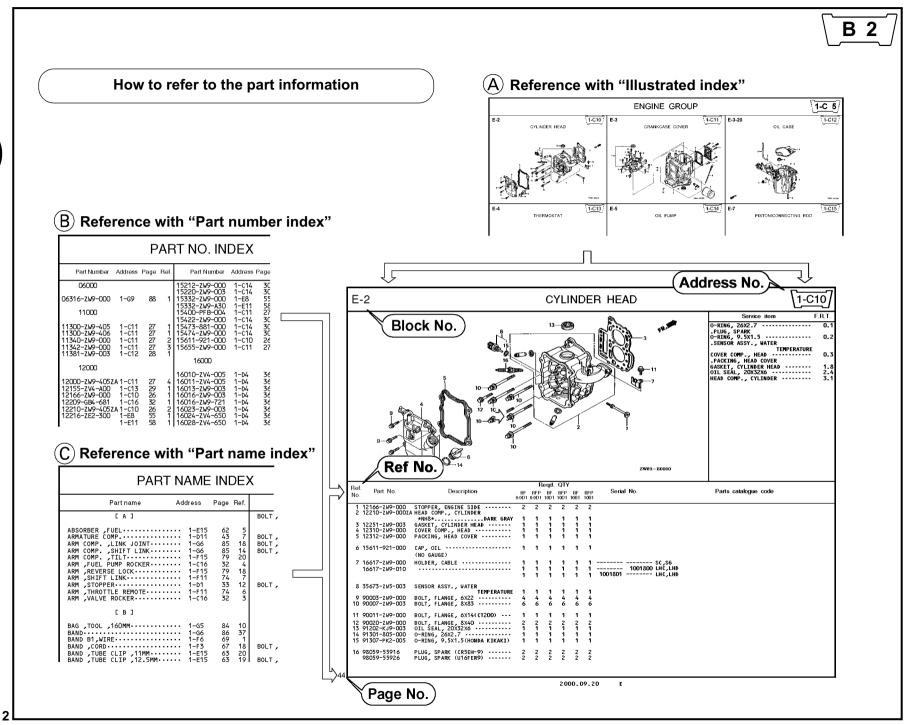


GXV160H2

- This parts catalogue was prepared based on the latest information available as of November 10, 2005.
 - See the parts catalogue news for any revision that is made after November 10, 2005.
- Always specify the part number when ordering a part.
- Check the model, type, serial numbers, color, maker, and the size as needed before ordering a part.
- Note that the illustrations (part drawings) can differ from the actual parts in shape.
 They are given just to help you to refer to the parts.
- When modifications or additions to this parts catalogue are made, a revised edition will be issued at an appropriate time, with successively progressing revision numbers on the cover. We recommend obtaining such revisions in order to keep your parts catalogue up-to-date at all times. To check whether a parts catalogue revision has been issued, please contact your Honda distributor.

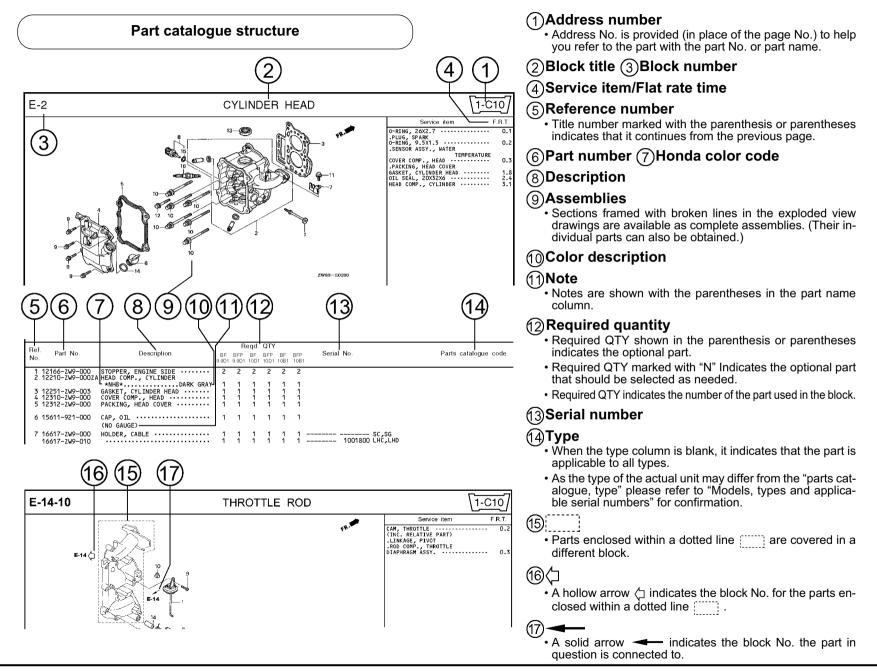
CONTENTS A Page	Address No.
• Instruction for use of parts catalogue1	в 1 🕤
• How to refer to the part information2	B 2
• Part catalogue structure	В 3
• When the parts were revised4	B 4
• Abbreviations used in the parts catalogue4	B 4
• How to check the part block and serial numbers5	B 5
• Models, parts catalogue codes and applicable serial numbers	В 6
• Features of each type7	В 7
 Fuel hose, general purpose hoses and vinyl 	D O
hose	B 9 B10
Illustrated index	В10 В15
• ENGINE GROUP	
• PART NO. INDEX	E 1 🔁
• PART NAME INDEX	F 1 🛃

Initial version issue date August 10, 2003 Honda Motor Co., Ltd. f

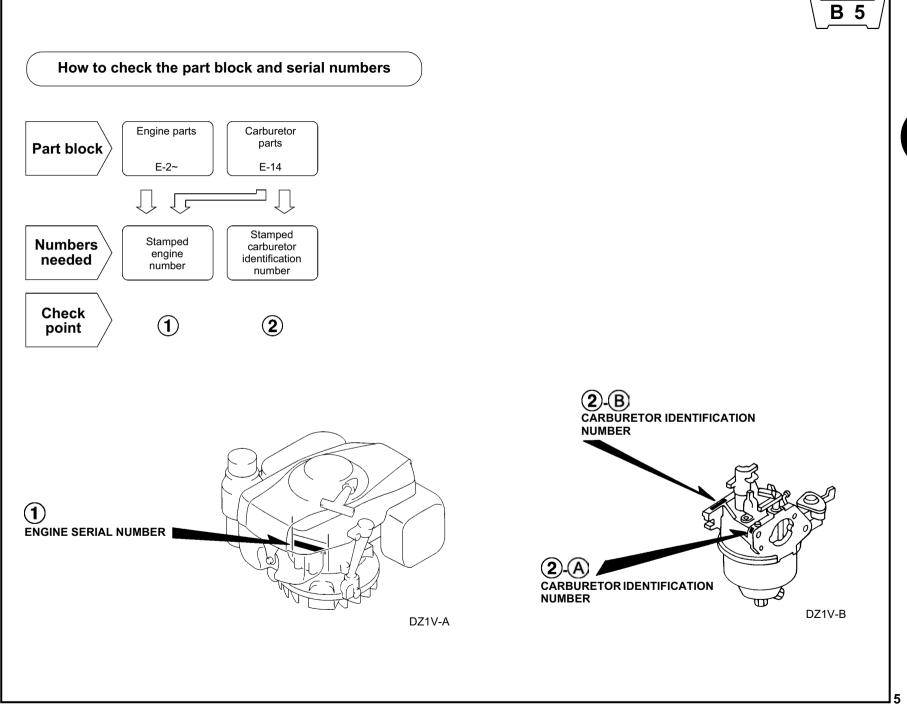


2005.11.10 E

B 3



When the parts were revised	Abbreviations used	in the parts catalogue
Besure to check the serial number! With the series Serial number! Besure to check the serial number! Serial number! Besure to check the series Serial number! Besure to check the series Serial number Besure to check the series Series Besure to check to check the series Series Besure to check	 A Ampere A.C Alternating current ASSY Assembly AT Automatic transmission C.D.I Capacitive discharge ignition COMP Complete D.C Direct current EX Exhaust G.F.C.I Ground fault circuit interruptor HEX Hexagonal H.S.T Hydrostatic transmission 	re used in the parts name column FRFront INInlet L (100L) .Link (100 Links) LLeft MMManual Transmission P.T.OPower take off RRight RRRear STDStandard T (22T)Tooth (22 Teeth) VVolt WVolt



Models, parts catalogue codes and applicable serial numbers

B 6

• Models, parts catalogue codes and applicable serial Nos. given in this parts catalogue can be identified as follows.

Model	Туре	Parts catalogue type	Applicable engine serial No.	Applicable carburetor identification No.
	A1S	A1S		
	A1SA	A1SA		
	A14	A14		
	C12	C12		
	C14	C14		
	N1	N1	1	BE66J A
	N1F	N1F	GJAAH-1000001~	
	N15	N15		
	N4	N4		
	N45	N45		
GXV160H2	N5	N5		
	N5M	N5M		BE66M A
	N55	N55		
	N6	N6		
	N6S	N6S		
	SFC	SFC	1	
	SFL	SFL		BE66J A
	SFL1	SFL1		
	SFY	SFY		
	SFY1	SFY1	1	
	T1AH	T1AH	1	

* Of carburetor identification numbers, only the portions underlined in the example below are used for registration.

 $\frac{\text{BE}}{\text{(B)}} \frac{66 \text{J}}{\text{(B)}} \text{ KC} \neq$

Features of each type

• See the following table for the features of each type. (Items in brackets are optional)

	Model							GXV′	160H2						
Specifications		A1S	A1SA	A14	C12	C14	N1	N1F	N15	N4	N45	N5	N5M	N55	N6
	22mm Ø Straight														•
	22.2mm Ø Straight	•	•	•		•	•	•	•						
	25.4mm Ø Straight (Flat key-way)									•	•				
Crankshaft	25.4mm Ø Straight											•		•	
	17mm Ø Stepped thread														
	20mm Ø Stepped thread				•										
	23mm Ø Tapered												•		
Flywheel brake	Flywheel brake		•	•	•	•									

7

B 7

B 8

	Model			G	XV160H	12		
Specifications	Туре	N6S	SFC	SFL	SFL1	SFY	SFY1	T1A⊢
	22mm Ø Straight							
	22.2mm Ø Straight							
	25.4mm Ø Straight (Flat key-way)							
Crankshaft	25.4mm Ø Straight							
	17mm Ø Stepped thread							•
	20mm Ø Stepped thread	•	•	•	•	•	•	
	23mm Ø Tapered							
Flywheel brake			•					

Fuel hose, general purpose hoses and vinyl hose

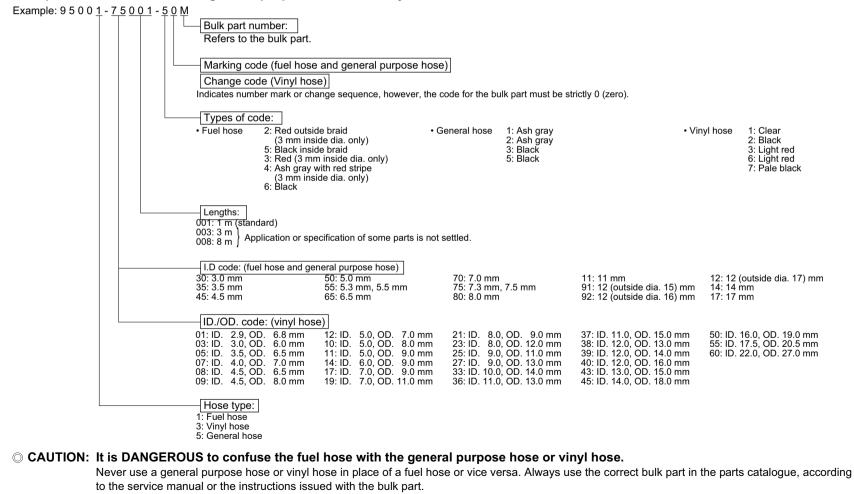
• The standard part fuel hose, general purpose hose and vinyl hose may be substituted by the coiled bulk part.

• When ordering the standard part fuel hose, general purpose hose and vinyl hose use the bulk part number written in the parts catalog in brackets () underneath the part name.

• When exchanging the hose, cut and use at the specified length as mentioned in the part name.

(For the method of cutting the bulk part, and method of filling out orders etc., please refer to the instructions issued with the bulk part.)

Bulk part number of fuel hose, general purpose hose and vinyl hose.



a

B 9

FLAT RATE SERVICE TIME

Flat rate service time (FRT) means the standard time required to service a product, which is listed in this manual to help the dealers control the actual working process and calculate the service charge by using it as a guide.

FRT setting system

- - Removal, Disassembly/reassembly, Installation
 - Inspection, Measurement, Adjustment, Confirmation
 - Diagnosis/troubleshooting (Electric system)
 - Completion inspection
 - Float time
 - Preparation
 - (Process check, Confirmation arrangement for necessary tools)
 - Related work (Transfer of products)
- * Float time is set by multiplying the net service time by a given coefficient.

Editorial style

The service items shown in the text are listed with the exchange work time for the repair sales parts as the subject. Other representative service items not using repair parts (removal/ installation, adjustment, inspection/measuring, and other work) are listed collectively in the list in the preface, classified according to the work.

B10

FRT setting standard

- Decimal system (in unit of 0.1) is adopted to set FRT as it is convenient to calculate the wage.
 Example: (0.1) → 6 minutes, (0.2) → 12 minutes
 [Labor cost per hour] x [FRT] = [Wage]
- FRT is set with a hand tool.
- Service items and FRT can be subject to change depending on development of tools and service equipment and improvement in service procedure.

Work procedure

- As the work procedure is set with the work time according to the method in the separate Service Manual, refer to this Manual as required.
- Work methods permitting servicing in the shortest time still permitting assurance of safe work and product warranty are used for the setting of service items not listed in the Service Manual.
- Work basically is to be performed by one person, and when two or more people are required, setting is done as the total time for the number of people.
- The set value for the technological level of the workers uses a person with three years of experience in the repair of Honda products as the standard.
- Special tools and service equipment used to set FRT are those specified or recommended in Service Manual.

Service item whose FRT is not presented

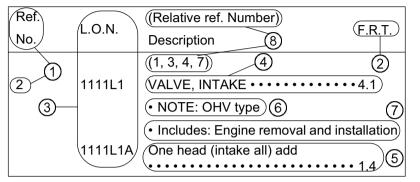
- Accessories and service parts that are not listed to use in this manual.
- Locations with little aging deterioration or breakage during normal use.
- Service work that can be finished by one touch.
- Service work that is seldom done (i.e. extremely small causes of trouble and service frequency).
- Products and parts whose location for installation differs according to its status of use and application.
- * When FRT is not presented, please calculate wages based on appropriate actual work time.

Operation not included of FRT

- Oil and coolant water drainig, Waiting time for warming up operation and etc..
- Additional operation that involves removal/installation of standard exterior equipment.
- Indirect time spent for service by visiting the customer, trade-in, and delivery.
- Indirect time required for ordering and delivery of parts.
- Cost for grease, adhesive agent, etc. used for service work.

B12

Explanation of FRT by using an example (The example may differ from the actual presented items)



- 1 Reference No. of the illustration of part that shows location of the replacement work.
- ②FRT is an abbreviation of Flat Rate Time indicating the standard service time required for the replacement.
- (3)LON is an abbreviation of Labor Operation Number, and it is a classification of the service items by the work unit code.
 - The same operation code is used regardless of the models.
 - Standard operation is indicated with 6 digits code, and additional operation is indicated with 7 digits code.
- (4)Indicating the intake valve replacement and FRT4.1.
- (5) Indicating FRT1.4 that will be added when additional operation (whole intake side of one cylinder head) is done in association with intake valve replacement.

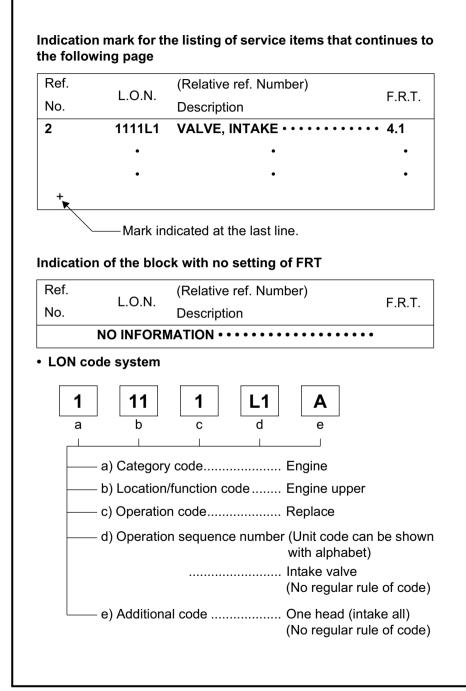
- 6 Indicating work condition or application condition of the service item.
- Indicating work contents that are included in the service item.
- (8) Indicating a reference No. whose operation and time are the same as FRT4.1 for the intake valve.
 - (The application range is limited to the service items without an LON setting within a same block.)


How to refer to the service item by using the sample (intake valve replacement)

Open to the page of the block where the intake valve's spare part illustration is shown.



Look for the intake valve illustration, and refer to the service item and FRT that agree with the reference No.





a) Category codes and classification

Code	Category
1	Engine
2	Power drive
3	Fuel & Exhaust
4	Frame & Body
5	Steering
6	Electrical
7	Axle & Brake
8	Control system
9	-
0	Attachments

c) Operation codes and classification

Code	Operation category
1	Replace, Removal/Installation, Change
2	Overhaul
3	Adjust, Rotation
4	(Paint-related work: Top-coat)
5	Test, Inspect/diagnose, Measurment
6	(Overhaul-related work: Rebore)
7	(Overhaul-related work: Reseal)
8	(Resurface)
9	(Paint-related work: Refinish)
0	Repair, Cleaning, Air bleeding

B13

Major service items without using spare parts

$(1)^{'}$	Removal/Installation,	(2)	Adjustment.	(3)	Inspection/
Mea	surement, (4) Overhaul,			(0)	
	Engine, T: Transmission	, D: Dr	ive system, B: I	Bodya	and related
_ par	ls				

(1) Removal/Installation

Set with the parts configuration in the status of being removed from the product.

	LON	DESCRIPTION	FRT
E	1111L3	CYLINDER HEAD ASSEMBLY- REMOVAL/INSTALLATION	0.6

(2) Adjustment

	LON	DESCRIPTION	FRT
	1113A1	VALVE CLEARANCE-ADJUSTMENT NOTE: For 1 product	0.4
E	1163A0	CONTROL, THROTTLE/GOVERNOR- ADJUSTMENT	0.2
	3113A2	CARBURETOR IDLE-ADJUSTMENT	0.2

(3) Inspection, Measurement, Cleaning

	LON	DESCRIPTION	FRT
E	1105A0	ENGINE OIL-INSPECTION	0.1
	3120A0	AIR CLEANER-CLEANING INCLUDES: Air cleaner-inspection	0.2
-	3130A0	SPARK ARRESTER-CLEANING	0.2
	6140A0	SPARK PLUG-ADJUSTMENT/CLEANING NOTE: For 1 product	0.2

(4) Overhaul

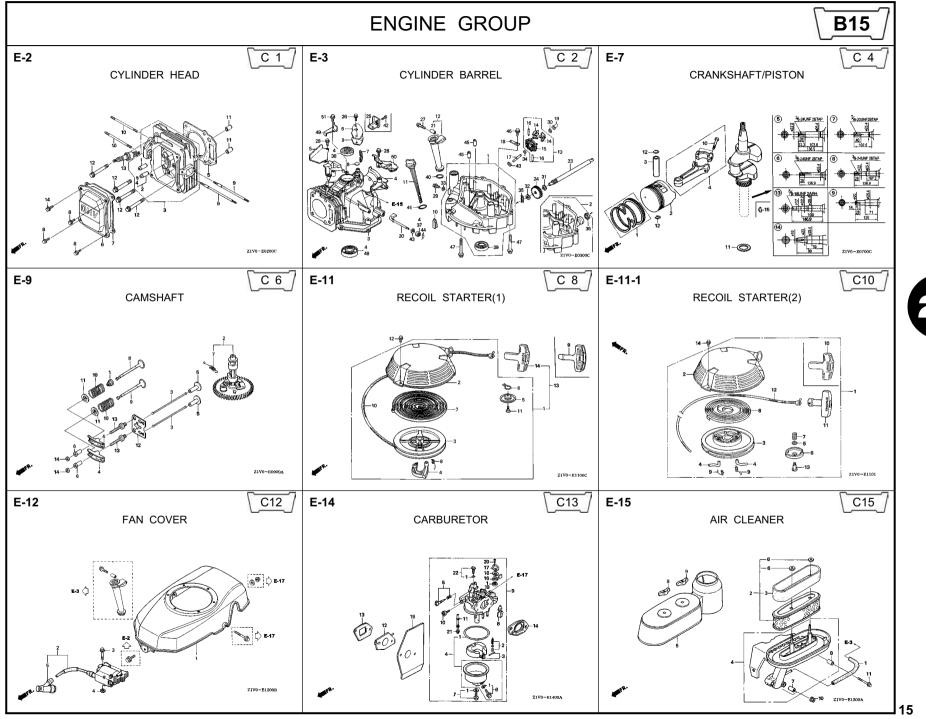
Work condition: The required Measurements, inspections, adjustments, and cleaning/washing of each part are performed, including the main body removal/installation work and the replacement of defective parts.

B14

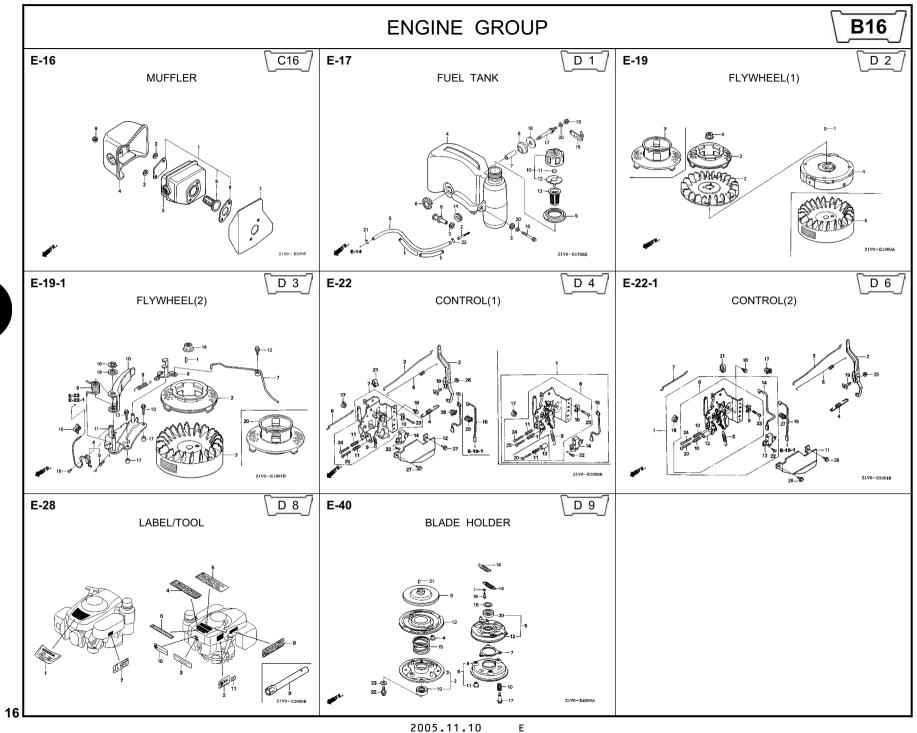
	LON	DESCRIPTION	FRT
E	3112A0	CARBURETOR-OVERHAUL INCLUDES: All necessary adjustment	0.6

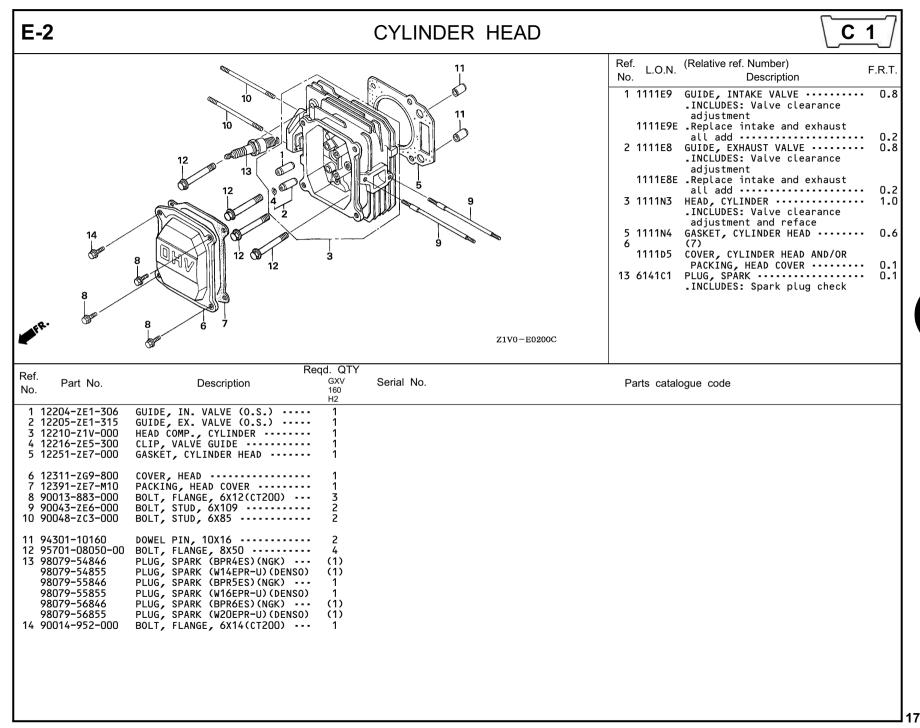
(5) Other work

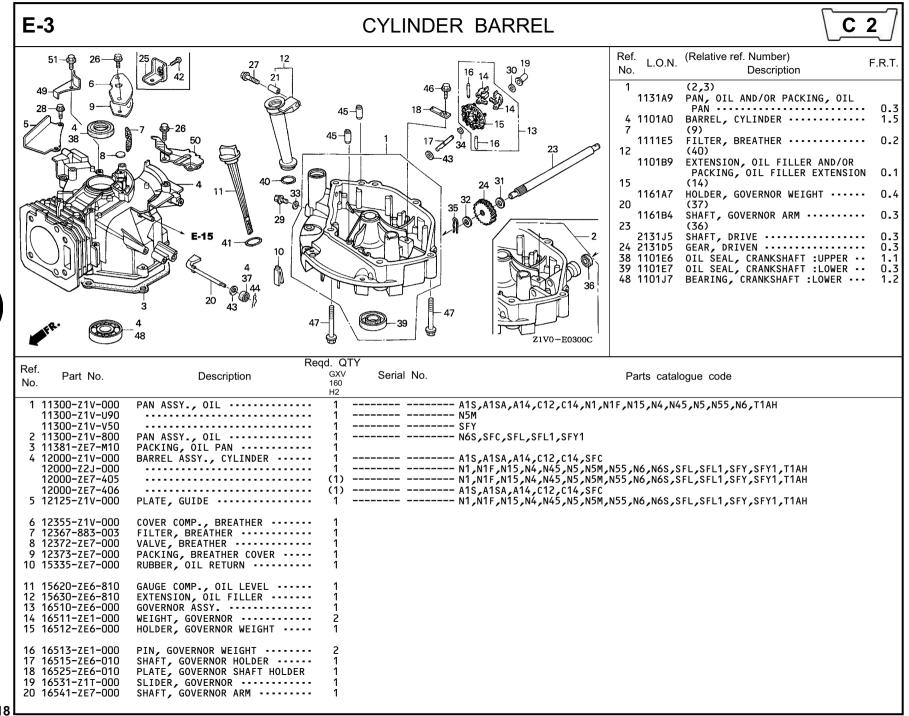
	LON	DESCRIPTION	FRT
E	1101E1	ENGINE OIL-CHANGE INCLUDES: Engine oil-inspection	0.1



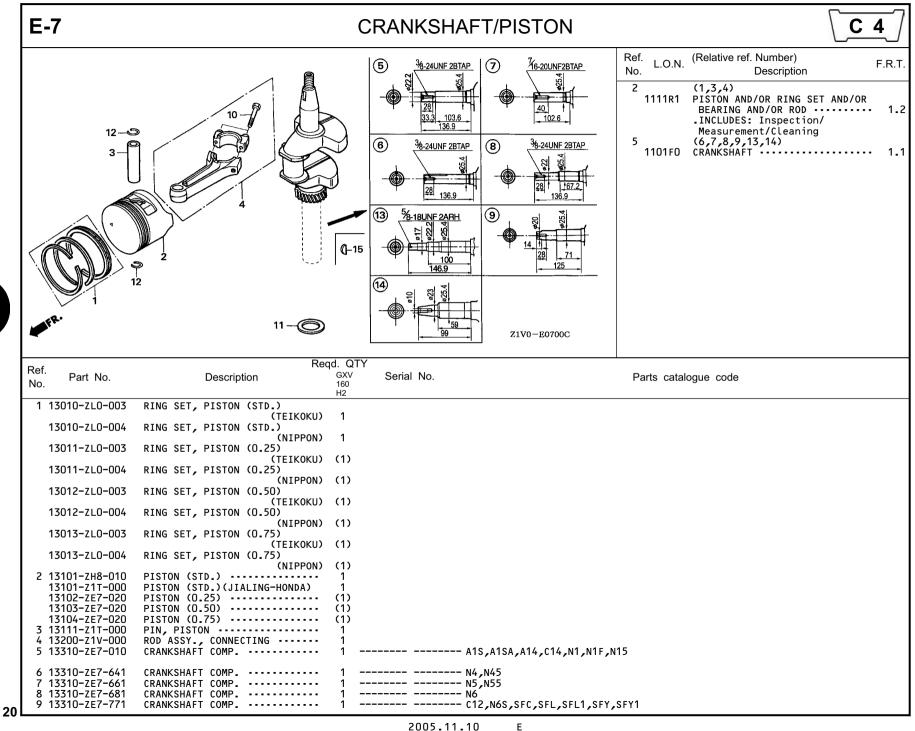
2005.11.10 E



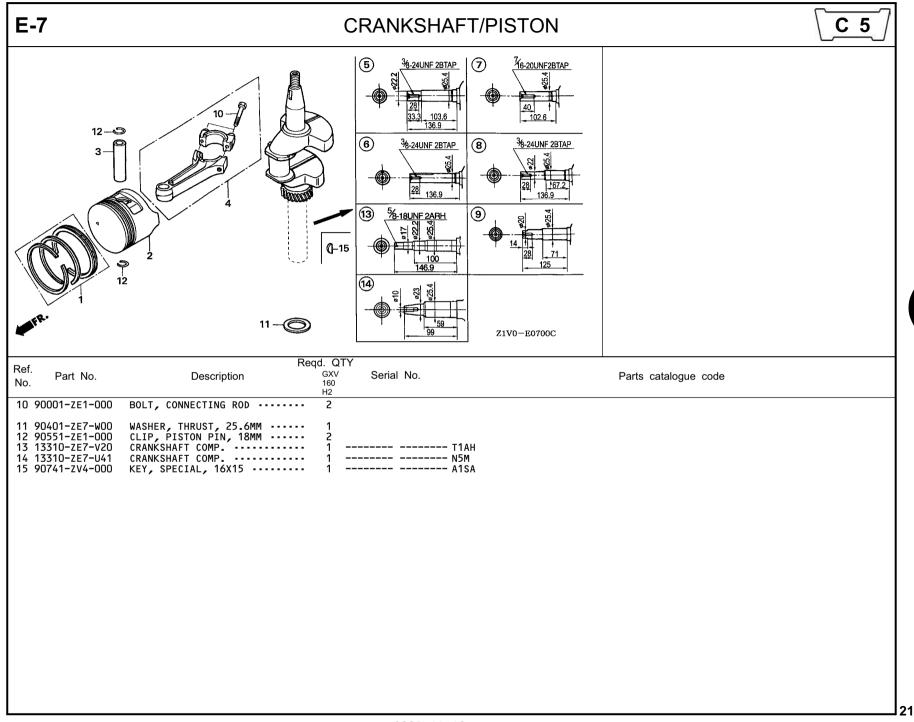




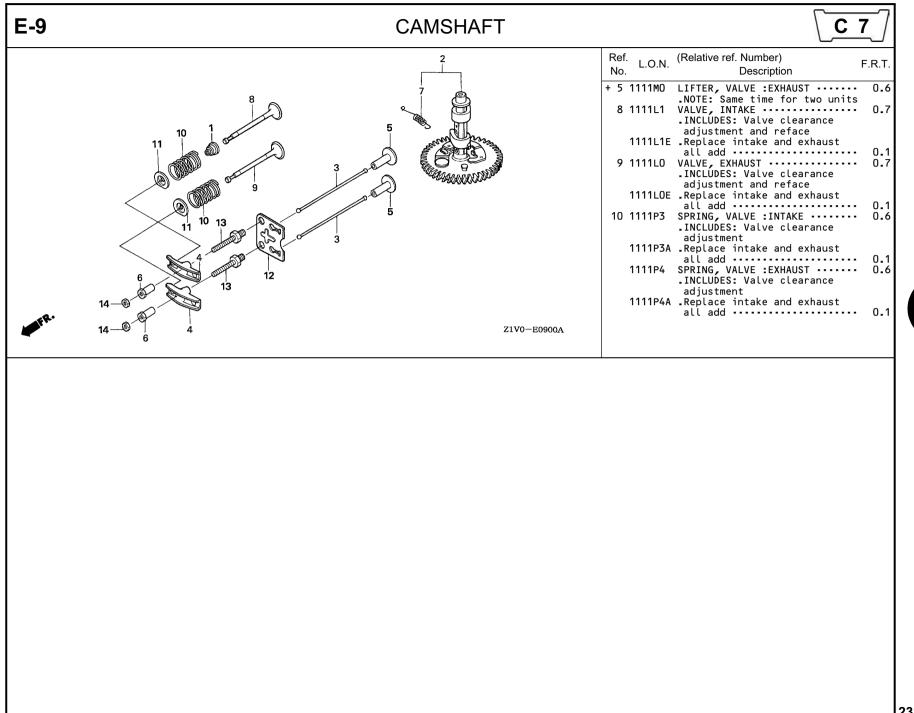
E-3			CYLINDE	R BARREL
Ref. Part No. No.	Re Description	eqd. QTY GXV 160 H2	Serial No.	Parts catalogue code
21 17240-ZE6-00 23 23411-ZE7-00 24 23421-ZE6-00 25 43143-Z1V-00	O SHAFT, DRIVE O GEAR, DRIVEN (18T)	1 1 - 1 -		- N6S,SFC,SFL,SFL1,SFY1 - N6S,SFC,SFL,SFL1,SFY1 - A1S,A1SA,A14,C12,C14,SFC
26 90014-952-00 27 90017-883-00 28 90022-888-0 29 90131-ZE1-00 30 90451-ZE1-00	0 BOLT, FLANGE, 6X32 0 BOLT, FLANGE, 6X20(CT200) 10 BOLT, DRAIN PLUG	4 1 - 1 1		- N1,N1F,N15,N4,N45,N5,N5M,N55,N6,N6S,SFL,SFL1,SFY,SFY1,T1AH
31 90452-166-60 32 90452-187-00 33 90601-ZE1-00 34 90602-ZE1-00 35 90701-ZE6-00	0 WASHER, 10X21 0 WASHER, DRAIN PLUG, 10.2MM 0 CLIP, GOVERNOR HOLDER	1 - 1 1		- N6S,SFC,SFL,SFL1,SFY1 - N6S,SFC,SFL,SFL1,SFY1 - N6S,SFC,SFL,SFL1,SFY1
36 91205-Z1V-00 37 91231-Z1V-00 38 91251-Z1V-00 39 91252-Z1V-00 40 91301-Z1V-00	3 OIL SEAL, 6X11X4 3 OIL SEAL, 25X38X7 3 OIL SEAL, 25.4X40X7	1 – 1 1 1		- N6S,SFC,SFL,SFL1,SFY1
41 91302-z1V-00 42 93500-05016- 43 94101-06800 44 94251-08000 45 94301-08140		1 - 2 1 2		- A1S,A1SA,A14,C12,C14,SFC
46 95701-06012- 47 95701-08050- 48 96100-62050- 49 12126-Z1V-00 12126-Z1V-80 50 17560-Z1V-00	00 BOLT, FLANGE, 8X50 00 BEARING, RADIAL BALL, 6205 0 PLATE A, GUIDE 0			- N1,N1F,N15,N4,N45,N5,N5M,N55,N6,N6S,SFL,SFL1,SFY,SFY1,T1AH - A1S,A1SA,A14,C12,C14,SFC
51 90013-883-00	0 BOLT, FLANGE, 6X12(CT200)	1		

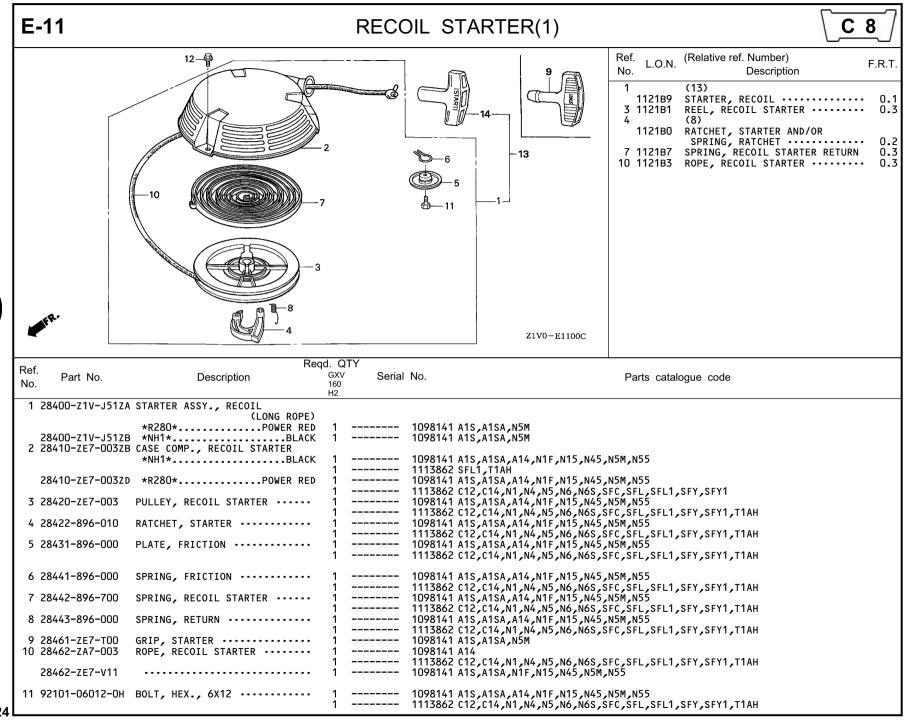


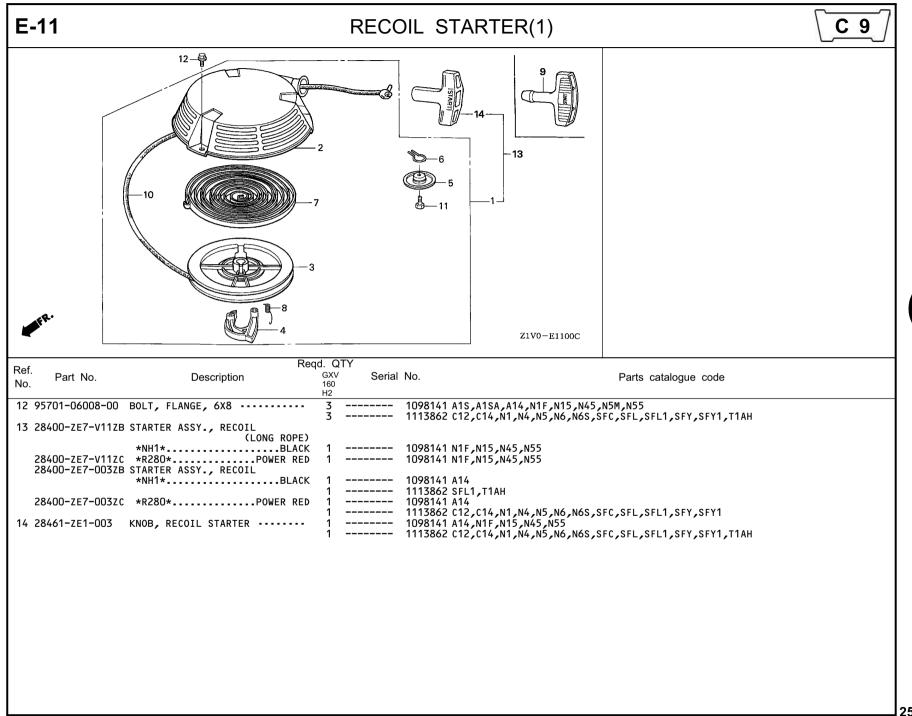
2005.11.10



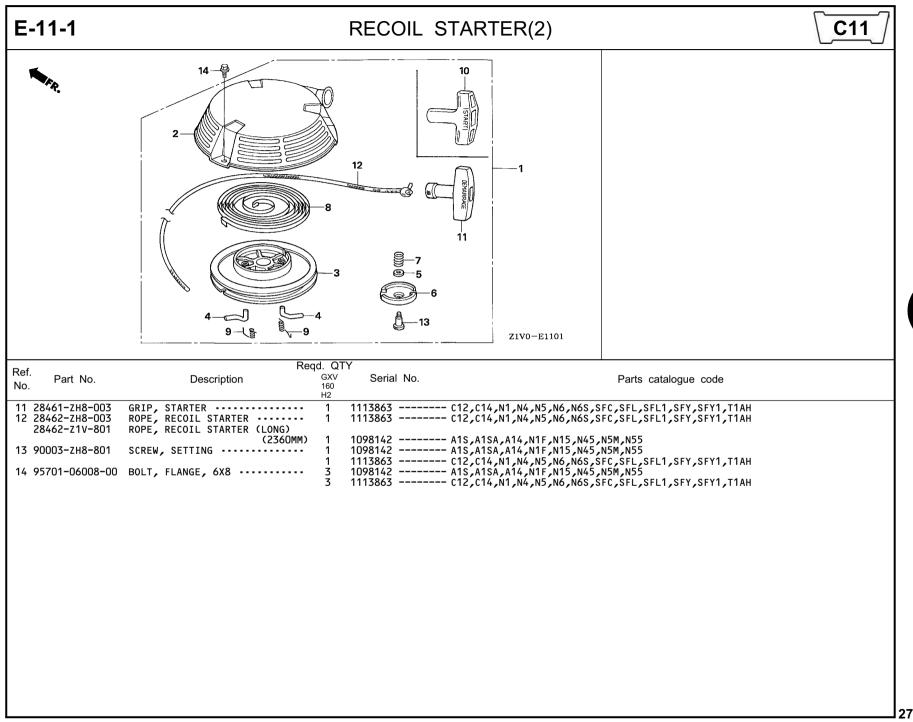
E-9	CAMSHAFT
11 11 11 6 14 6 14 6 4	Ref. L.O.N. (Relative ref. Number) No. Description 1 1111K2 SEAL, INTAKE VALVE STEM ······ 0.7 INCLUDES: Valve clearance adjustment 2 1111C2 CAMSHAFT ······· 0.6 INCLUDES: Valve clearance adjustment 3 1111L6 ROD, PUSH :INTAKE ······· 0.2 INCLUDES: Valve clearance adjustment 1111L6A. Replace exhaust push rod add 0.1 1111L7A. Replace intake push rocker arm add ········· 0.2 INCLUDES: Valve clearance adjustment 1111AA. Replace intake rocker arm add ········ 0.2 INCLUDES: Valve clearance adjustment 1111AA. Replace intake rocker arm add ······· 0.2 INCLUDES: Valve clearance adjustment 1111AA. Replace intake rocker arm add ······ 0.2 INCLUDES: Valve clearance adjustment 1111AA. Replace intake rocker arm add ······ 0.2 INCLUDES: Valve clearance adjustment 1111AA. Replace intake rocker arm add 0.1 5 1111L9 LIFTER, VALVE :INTAKE ······ 0.2
NO. 1 12209-ZE6-003 SEAL, VALVE 2 14100-ZE7-000 CAMSHAFT AS: 14100-ZE7-770 CAMSHAFT AS: 3 14410-ZE1-010 ROD, PUSH - 4 14431-ZE1-000 ARM, VALVE I 5 14441-ZE1-010 LIFTER, VAL'I 6 14451-ZE1-013 PIVOT, ROCK 7 14568-ZE1-000 VALVE, IN. 9 14721-ZE7-000 VALVE, EX. 10 14751-ZE1-000 SPRING, VAL'I 11 14771-ZE1-000 RETAINER, II 12 14791-ZE1-010 BOLT, PIVOT	+ .NOTE: Same time for two units escription GXV 100 H2 Serial No. STEM 1 Y. 2 Y. 1 Y. 1 <t< th=""></t<>
	2005 11 10 5

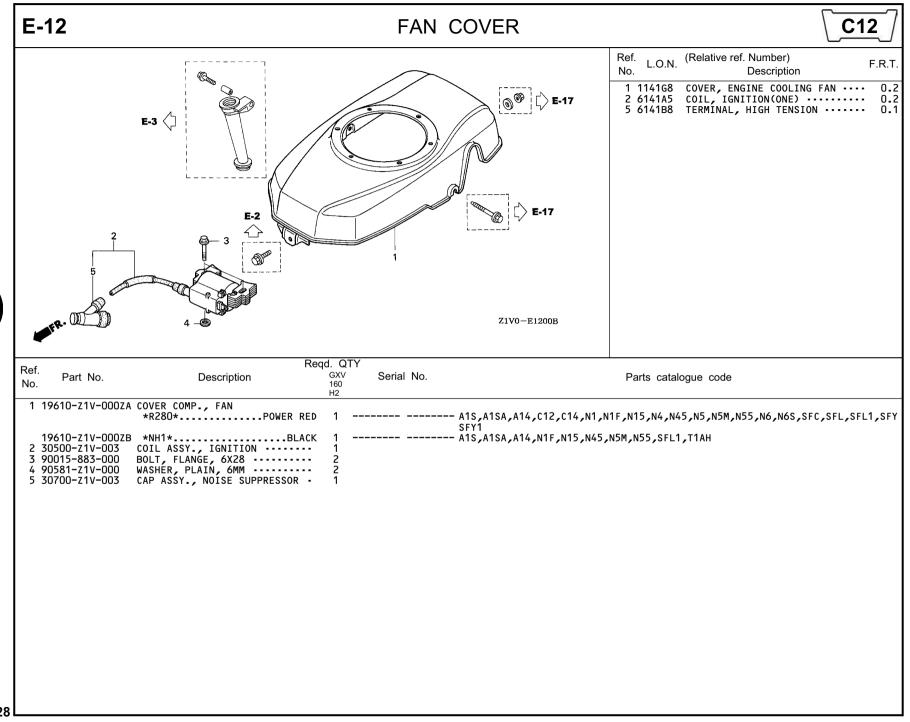


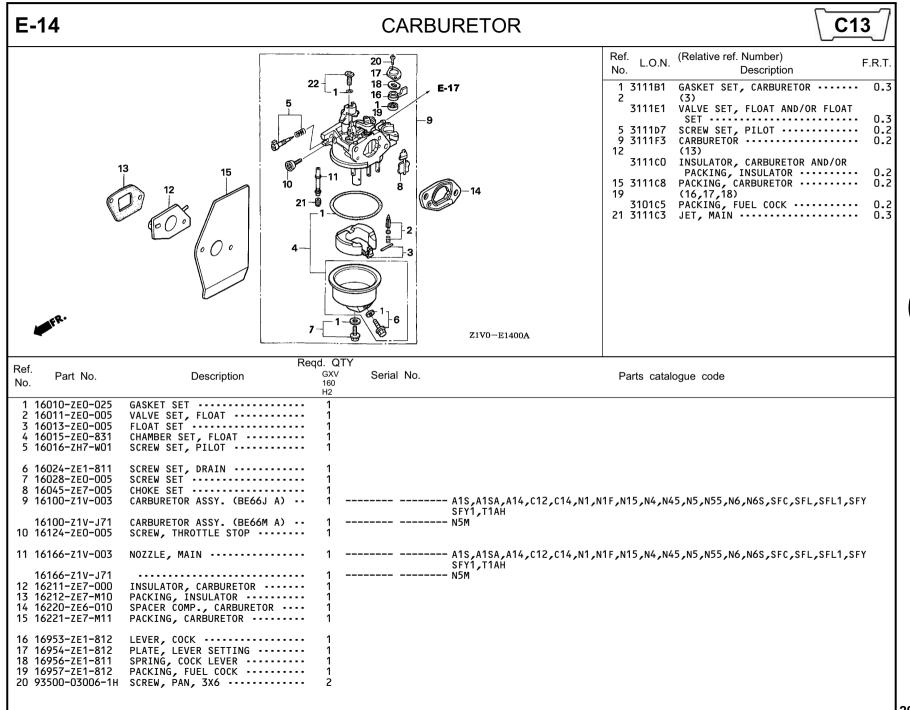




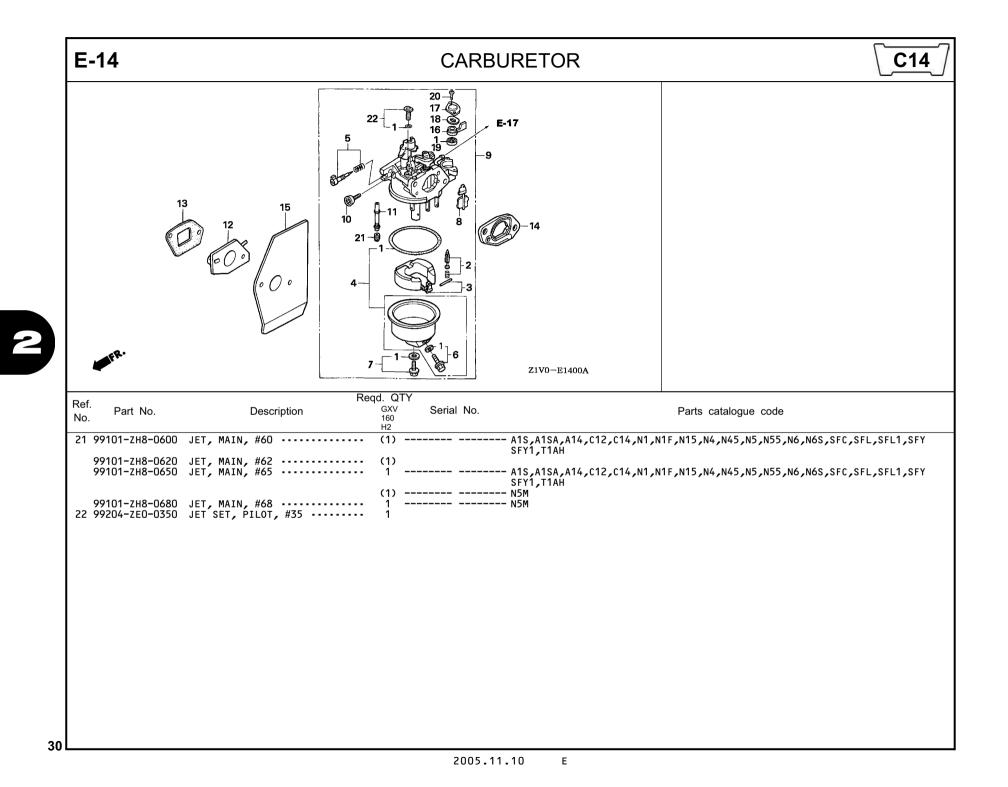
E-	11-1			RECOIL STA	RTER(2)	C10
	FR.					Ref. No. L.O.N. (Relative ref. Number) Description F.R. 1 1121B9 STARTER, RECOIL 0. 3 1121B1 REEL, RECOIL STARTER 0. 4 (9) 1121B0 RATCHET, STARTER AND/OR SPRING, RATCHET 0. 8 1121B7 SPRING, RECOIL STARTER RETURN 0. 12 1121B3 ROPE, RECOIL STARTER 0.
		9-(5 % 9		لاستان الم	Z1V0-E1101	
Ref. No.	Part No.	Description	qd. QT GXV 160 H2	Serial No.		Parts catalogue code
2	28400-z1v-003zb	STARTER ASSY., RECOIL *NH1*BLACK *R280*POWER RED STARTER ASSY., RECOIL (LONG ROPE)	1 1 1	1113863 SFL 1113863 C12		S,SFC,SFL,SFL1,SFY,SFY1
		*NH1*BLACK *R280*POWER RED CASE COMP., RECOIL STARTER *R280*POWER RED	1 1 1 1	1098142 A1s 1098142 A1s 1098142 A1s 113863 C12	,A1SA,A14,N1F,N15,N ,A1SA,A14,N1F,N15,N	145,N5M,N55
		*NH1*BLACK	1 1	1098142 A1S 1113863 SFL	,A1SA,A14,N1F,N15,N 1,T1AH	145,N5M,N55
	28420-21V-003 28422-2H8-801	REEL, RECOIL STARTER (BLACK) RATCHET, STARTER ·····	1 2	1098142 A18 1113863 C12 1098142 A18	N6, N6, N5, N1, N1, N4, N5, N6	S,SFC,SFL,SFL1,SFY,SFY1,T1AH
	28431-ZH8-801	PLATE, FRICTION	2 1 1	1113863 c12 1098142 A19	, C14, N1, N4, N5, N6, N6 A1SA, A14, N1F, N15, N	ŚŚŚFC,ŚFL,ŚFL1,ŚFY,ŚFY1,T1AH
62	28433-ZH8-801	GUIDE, RATCHET	1	1098142 A1s	,A1SA,A14,N1F,N15,N	145,N5M,N55
	28441-ZH8-801	SPRING, FRICTION	1 1 1	1098142 A1s	۸٫ A1SÁ٬ A14٬ N1F٬ N15٬ N	SS,SFC,SFL,SFL1,SFY,SFY1,T1AH 145,N5M,N55 SS,SFC,SFL,SFL1,SFY,SFY1,T1AH
72		SPRING, RECOIL STARTER	1	1098142 A1s	۸٫Å1SÅ٫Å14٫Ň1F٫N15٫Ň	
	28442-ZH8-003	· · · · · · · · · · · · · · · · · · ·	1	1112002 1.17		
8 2 9 2	28442-2H8-003 28443-2H8-801 28461-2E1-003	SPRING, RETURN	1 2 2	1098142 A1s	۸٫ A1SĂ٫ A14٫ N1F٫ N15٫ N	

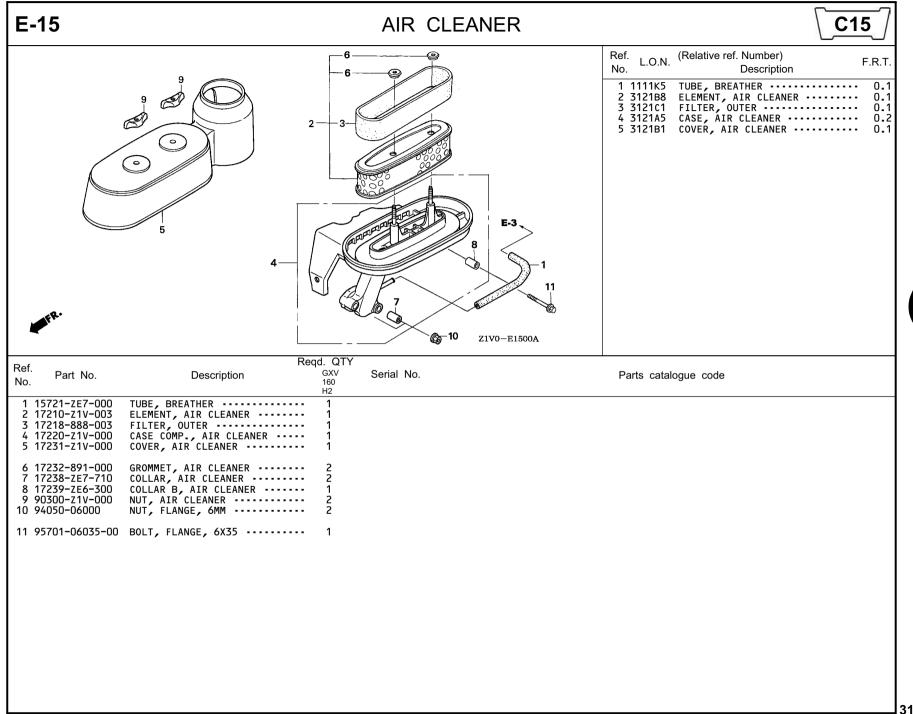






2005.11.10 E

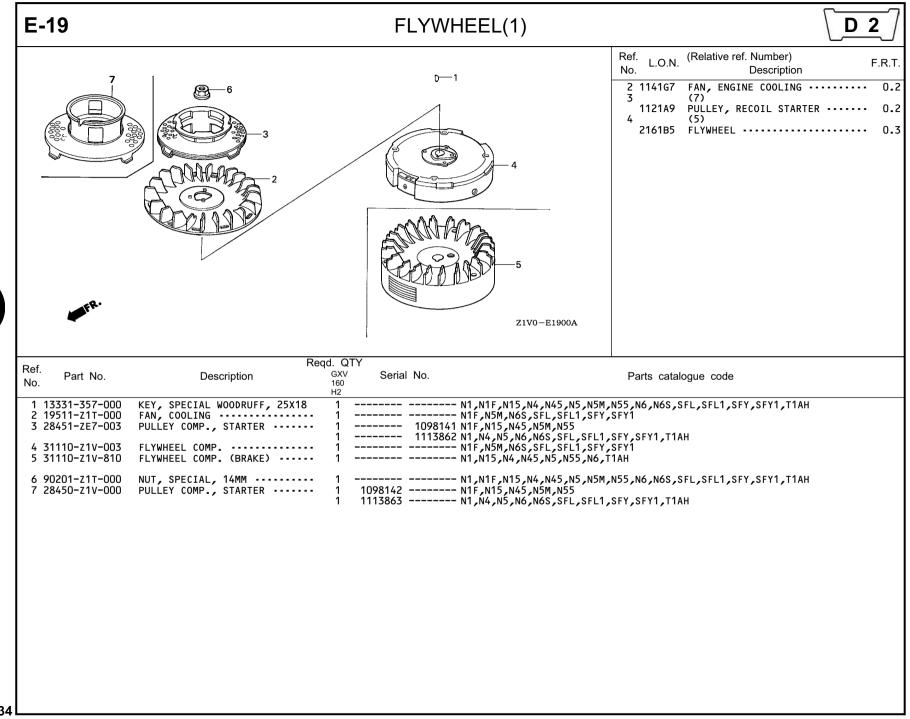




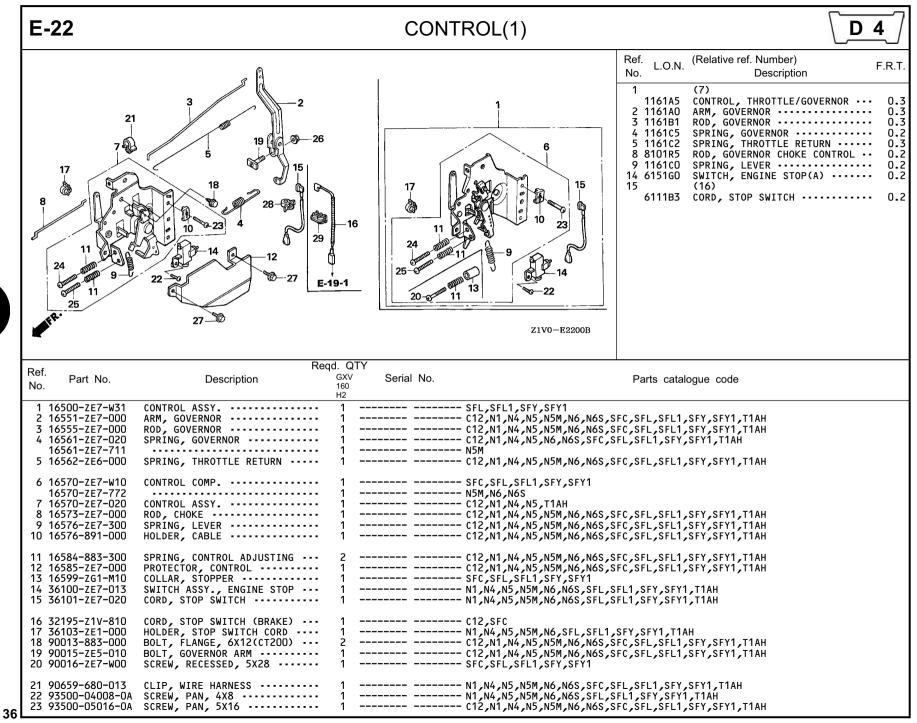
	E-16	MUFFLER
	F.F.	Ref. LO.N. (Relative ref. Number) Description 1 3131A0 ARRESTER KIT, SPARK 0.2 3 3131C5 MUFFLER, EXHAUST MUFFLER 0.2 4 313106 PROTECTOR, EXHAUST MUFFLER 0.2 6 3131B4 GASKET, EXHAUST MUFFLER 0.2 6 3131B4 GASKET, EXHAUST MUFFLER 0.2 6 3131B4 GASKET, EXHAUST MUFFLER 0.2 1 2 100 - E1600
	Ref. No. Part No.	Reqd. QTY Description GXV 160 H2 Serial No. Parts catalogue code
	1 06180-ZE6-820 2 18292-ZE7-M10 3 18310-Z1V-000 4 18320-Z1V-000 5 18355-888-810 6 18381-ZE6-820 7 18381-Z1V-000 8 90343-ZE6-000	H2 ARRESTER KIT, SPARK
32		2005 11 10 E

E-17		FUEL TANK	D 1
21 ••••••••••••••••••••••••••••••••••••		Tru-E170B	Ref. No.L.O.N.(Relative ref. Number) DescriptionF.R.T.23101H8STRAINER, FUEL0.243101H7TANK, FUEL0.253101F6TUBE, FUEL0.163101M0RUBBER B, TANK MOUNTING0.2123101L9PACKING, FUEL CAP0.1133101M1GAUGE, FUEL LEVEL0.1
Ref. Part No. No. 1 16854-ZH8-000	Red Description RUBBER, SUPPORTER (107MM) ···	qd. QTY GXV Serial No. 160 H2 2	Parts catalogue code
2 16952-21V-000 3 17506-2E7-000 4 17510-21V-010 5 17512-2E7-000	RUBBER, TANK SETTING TANK COMP., FUEL TUBE, FUEL	1 2 1 1	
6 17516-896-700 7 17518-21V-000 8 17519-21V-000 9 17532-21V-000 10 17620-21V-000	RUBBER B, TANK MOUNTING COLLAR, TANK SET COLLAR COMP., TANK RUBBER, TANK MOUNTING CAP ASSY., FUEL TANK	2 1 1 1 1	
11 17622-888-010 12 17624-ZE7-000 13 17636-Z1V-010 14 80103-MG2-000 15 90010-GE0-710	SPONGE, FUEL CAP BREATHER ··· PACKING, FUEL CAP ······ GAUGE, FUEL LEVEL ······ CUSHION, RR. FENDER ····· CLIP, TUBE ·····	1 1 1 1 1 A1S,A14,C12,C14,SFC	
16 90014-Z1V-000 17 90016-Z1V-000 18 90455-896-700 19 94050-06000 20 94103-06000	BOLT, FLANGE, 6X47(CT2OO) BOLT, TANK STAY WASHER, TANK MOUNTING NUT, FLANGE, 6MM WASHER, PLAIN, 6MM	1 1 1 1 2	
21 95002-02080 22 95002-70000	CLIP, TUBE (B8) CLIP, TUBE (C11)	1 1	

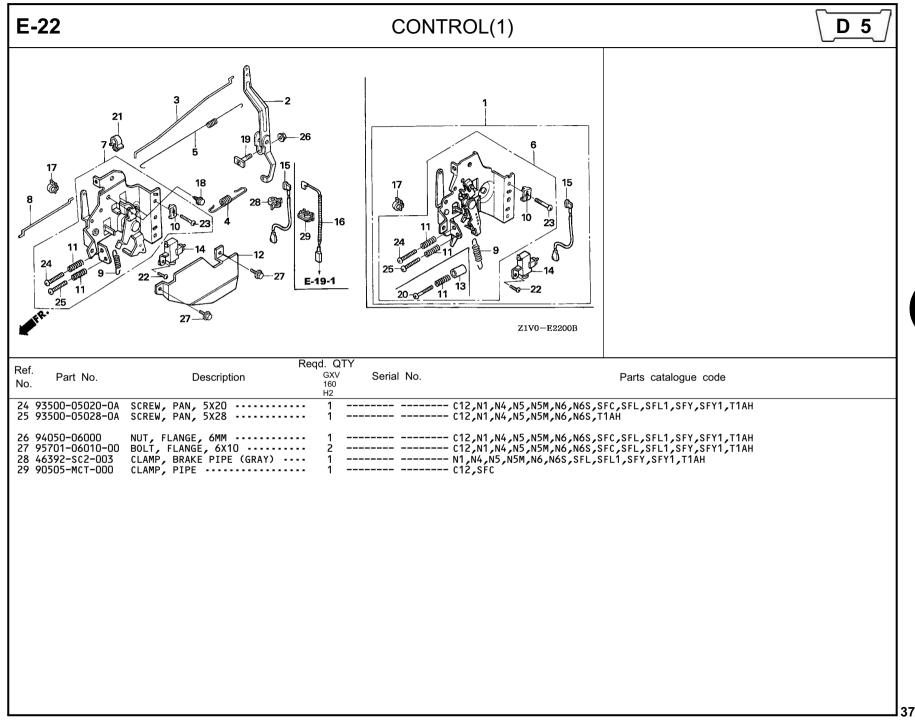
___33



E-19-1	FLYWHEEL(2)	D 3
8- E-22 E-22 15- 15- 15- 18-09	10 10 10 10 10 10 10 10 10 10	Ref. No. L.O.N. (Relative ref. Number) Description F.R.T. 2 (20) 1121A9 PULLEY, RECOIL STARTER 0.2 3 2161B5 FLYWHEEL 0.3 0.3 4 6151D9 SWITCH, ENGINE STOP 0.3 6 2161G3 CAM, FLYWHEEL BRAKE 0.4 8 2161G2 SPRING, FLYWHEEL BRAKE 0.4 9 2161G1 SPRING, FLYWHEEL BRAKE SHOE 0.4 10 216130 SHOE, FLYWHEEL BRAKE 0.4
Ref. Part No. No.	Reqd. QTY Description GXV Serial No. 160 H2	Parts catalogue code
1 13331-357-000 2 28451-ZE7-003 3 31110-Z1V-810 4 35120-Z1V-811 5 35129-Z1V-811 6 43140-Z1V-000 7 43145-ZE7-003 8 75112-ZE6-000 10 75120-ZE6-013 11 75130-ZE7-000 12 90015-ZE6-000 13 90018-ZE1-000 14 90201-Z1T-000 15 30701-883-000 16 90653-723-000 17 90702-ZE6-000 18 93500-04008-0A 19 94102-12800 20 28450-Z1V-000	KEY, SPECIAL WOODRUFF, 25X18 1	

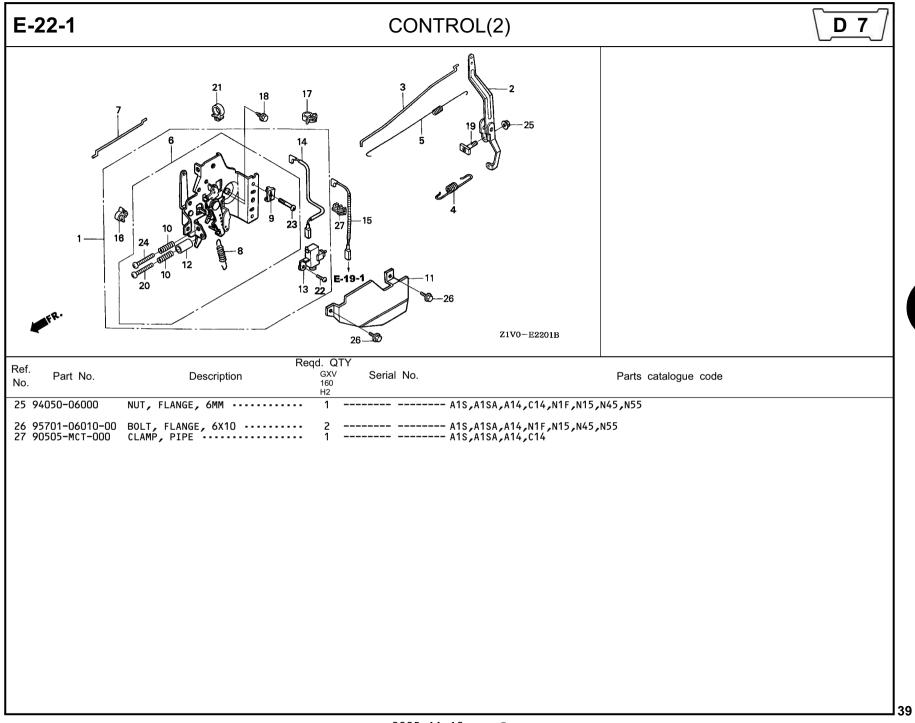


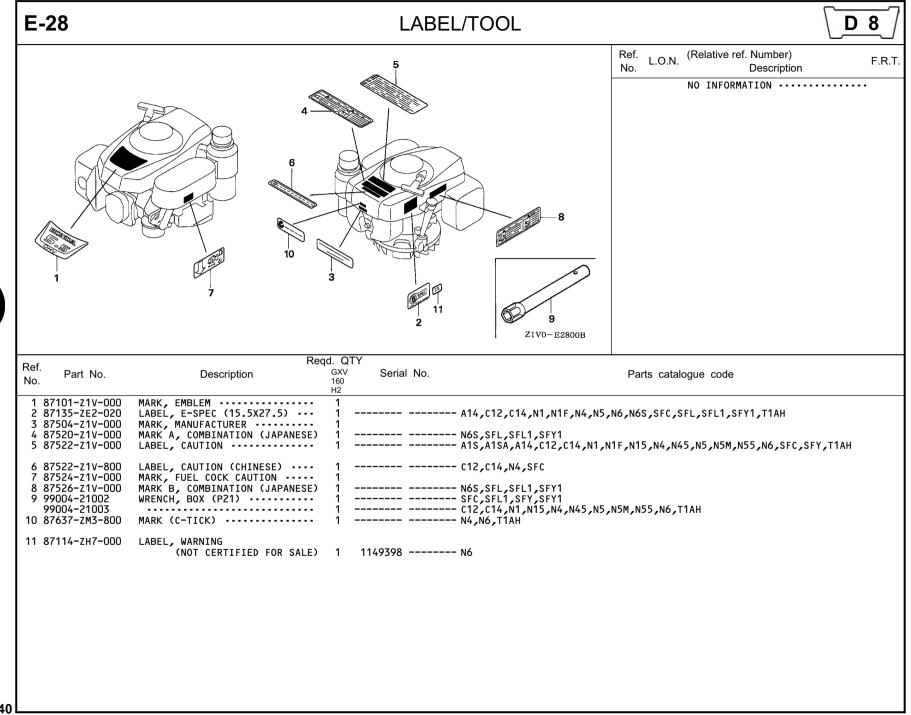
2005.11.10 E



E-22-1		CONT	ROL(2)	D 6
1	10 10 10 10 10 10 10 10 10 10	17 4 5 27 15 27 15 27 15 27 15 27 15 27 27 15 27 27 27 27 27 27 27 27 27 27		Ref. No. (Relative ref. Number) Description F.F. 1 1161E1 CONTROL ASSEMBLY, THROTTLE/GOVERNOR () 2 1161E1 CONTROL ASSEMBLY, THROTTLE/GOVERNOR () 3 1161B1 ROD, GOVERNOR () 4 1161C5 SPRING, GOVERNOR () 5 1161C2 SPRING, THROTTLE RETURN () 6 1161D1 CONTROL, THROTTLE/GOVERNOR(A) () 7 8101R5 ROD, GOVERNOR CHOKE CONTROL () 8 1161C0 SPRING, LEVER () 13 6151G0 SWITCH, ENGINE STOP(A) () 14 6111B3 CORD, STOP SWITCH ()
F		26-10	Z1V0-E2201B	
Ref. Part No.	F Description	Reqd. QTY GXV Serial No. 160 H2		Parts catalogue code
1 16500-ZE7-W11 2 16551-ZE7-000 3 16555-ZE7-000 4 16561-ZE7-020 5 16562-ZE6-000 6 16570-ZE7-W00 16570-ZE7-W20 7 16573-ZE7-000 8 16576-ZE7-300		1 1 1 1 1 1 1 1 1 1 1 1 1 1	N1F,N15,N45,N55 A1S,A1SA,A14,C14,N1F,N15 A1S,A1SA,A14,C14,N1F,N15 A1S,A1SA,A14,C14,N1F,N15 A1S,A1SA,A14,C14,N1F,N15 A14,C14,N1F,N15,N45,N55 A1S,A1SA A1S,A1SA,A14,C14,N1F,N15 A1S,A1SA,A14,C14,N1F,N15	,N45,N55 ,N45,N55 ,N45,N55 ,N45,N55
9 16576-891-000 10 16584-883-300 11 16585-ZE7-000 12 16599-ZG1-M10 13 36100-ZE7-013 14 36101-ZE7-020 15 32195-Z1V-810	HOLDER, CABLE SPRING, CONTROL ADJUSTING PROTECTOR, CONTROL COLLAR, STOPPER SWITCH ASSY., ENGINE STOP CORD, STOP SWITCH CORD, STOP SWITCH (BRAKE)	2 1 1 1 1	A1S,A1SA,A14,C14,N1F,N15 A1S,A1SA,A14,C14,N1F,N15 A1S,A1SA,A14,N1F,N15,N45 A1S,A1SA,A14,C14,N1F,N15 N1F,N15,N45,N55 N1F,N15,N45,N55 A1S,A1SA,A14,C14	,N45,N55 ,N55
16 36103-ZE1-000 17 46392-SC2-003 18 90013-883-000 19 90015-ZE5-010 20 90016-ZE7-W00		1 1 2 1		,N45,N55
21 90659-680-013 22 93500-04008-0 23 93500-05016-0 24 93500-05020-0	A SCREW, PAN, 4X8 A SCREW, PAN, 5X16	· 1	A1S,A1SA,A14,C14,N1F,N15 N1F,N15,N45,N55 A1S,A1SA,A14,C14,N1F,N15 A1S,A1SA,A14,C14,N1F,N15	,N45,N55

2005.11.10 E





E-40	BLADE HOLDER	D9
	- 14	Ref. L.O.N. (Relative ref. Number) No. Description F.R.T
	$\begin{array}{c} \begin{array}{c} \begin{array}{c} \begin{array}{c} \end{array} \\ \begin{array}{c} \end{array} \\ \end{array} \\ \end{array} \\ \end{array} \\ \begin{array}{c} \end{array} \\ \end{array} \\ \begin{array}{c} \end{array} \\ \end{array} \\ \end{array} \\ \begin{array}{c} \end{array} \\ \end{array} \\ \begin{array}{c} \end{array} \\ \end{array} \\ \begin{array}{c} \end{array} \\ \end{array} \\ \end{array} \\ \end{array} \\ \begin{array}{c} \end{array} \\ \end{array} \\ \end{array} \\ \end{array} \\ \begin{array}{c} \end{array} \\ \end{array} $	NO INFORMATION
	Reqd. QTY Description Bescription CXV Serial No.	Parts catalogue code
1 19512-883-000 2 72600-VA4-010 3 72610-VA4-000 4 72613-VA4-000 5 75090-VA4-030	160 160 H2 2 COLLAR, FAN 2 HOLDER ASSY., BLADE 1 HOLDER COMP., BLADE 1 HOLDER COMP., BLADE 1 HOLDER COMP., BLADE 1 HOLDER ASSY., BLADE 1 HOLDER COMP., BLADE 1 HOLDER ASSY., BLADE HOLDER 2 PLATE ASSY., BALL CONTROL 1	
6 75100-VA4-010 7 75110-VA4-000 8 75120-VA4-010 9 75130-VA4-000 10 75132-VA4-000	BRAKE COMP 1 SFL1,SFY1 RETAINER COMP., BALL 1 SFL1,SFY1 DISK, BRAKE 1 SFL1,SFY1 DISK, DRIVE 1 SFL1,SFY1 SPRING, BRAKE HOLDER 3 SFL1,SFY1	
11 75133-VA4-000 12 75140-VA4-020 13 75150-VA3-J01 14 75182-VA3-J00 15 75183-VA3-J00	BUSH, BRAKE HOLDER3SFL1,SFY1PLATE COMP., BALL CONTROL1SFL1,SFY1DISK COMP., DRIVEN1SFL1,SFY1SPRING, CLUTCH RETURN (53.0MM)2SFL1,SFY1SPRING, CLUTCH (36.6MM)1SFL1,SFY1	
16 90014-952-000 17 90021-VA4-000 18 90501-952-010 19 91102-VA4-013 20 91103-VA4-003	BOLT, FLANGE, 6X14(CT200) 4 SFL1,SFY1 BOLT, SPECIAL, 6MM 3 SFL1,SFY1 WASHER, THRUST 1 SFL1,SFY1 BEARING, RADIAL BALL, 6204 1 SFL1,SFY1 BEARING, RADIAL BALL, 6204 1 SFL1,SFY1	
21 94401-16150 22 90105-960-003 23 90409-952-000	KEY, WOODRUFF, 16X15 1 SFL1,SFY1 BOLT, HEX., 10X25 1 SFL1,SFY1 WASHER, 10MM 1 SFL1,SFY1	

								PART N	0. I	NDE	Х					\sum	E 1	
Part Number	Address	Page	Ref.	Part Number	Address	Page	Ref.	Part Number	Addre	ess Page	Ref.	Part Number Addres	s Page	Ref.	Part Number	Address	3 Page	R
06000					D3	35	1	16561-ZE7-711 16562-ZE6-000	D4 D4	36 36	4 5	19000			31000			
06180-ze6-820	C16	32	1	14000				16570-ZE7-020	D6 D4	38 36	57		34 41	2 1	31110-Z1V-003 31110-Z1V-810	D2 D2	34 34	
11000				14100-ZE7-000 14100-ZE7-770	C6 C6	22 22	2 2	16570-ZE7-772 16570-ZE7-W00	D4 D6	36 38	6	19610-Z1V-000ZA C12 19610-Z1V-000ZB C12	28 28	1		D3	35	
11300-z1v-000 11300-z1v-800	C2 C2	18 18	1 2	14410-ZE1-010 14431-ZE1-000	C6 C6	22 22	3	16570-ZE7-W10 16570-ZE7-W20	D4 D6	36 38	6	23000			32000			
11300-z1v-u90 11300-z1v-v50	C2 C2	18 18	1 1	14441-ZE1-010 14451-ZE1-013	C6 C6	22 22	5 6	16573-ZE7-000	D4 D6	36 38	8 7	23411-ze7-000 c3	19	23	32195-z1V-810	D4 D6	36 38	
11381-ZE7-M10	C2	18	3	14568-ZE1-000 14711-ZF1-000	C6 C6	22 22	7 8	16576-891-000	D4 D6	36 38 36	10 9		19	24	35000			
12000				14721-ZE7-000 14751-ZE1-000	C6 C6	22 22	9 10	16576-ZE7-300	D4 D6	36 38 36	9 8	28000			35120-z1v-811	D3	35	
12000-z1V-000 12000-z2J-000	C2 C2	18 18	4 4	14771-ZE1-000 14791-ZE1-010	C6 C6	22 22	11 12	16584-883-300	D4 D6	38	11 10	28400-Z1V-003ZB C10	26 26	1 1	35129-Z1V-811	D3	35	
12000-ZE7-405 12000-ZE7-406	C2 C2	18 18	4	15000				16585-ZE7-000	D4 D6	36 38	12 11	28400-Z1V-801ZB C10	26 26	1	36000			
12125-z1v-000 12126-z1v-000	C2 C3	18 19	5 49	15335-ZE7-000	C2		10	16599-ZG1-M10	D4 D6	36 38	13 12	28400-z1v-j51zb c8	24 24	1	36100-ZE7-013	D4 D6	36 38	
12126-Z1V-800 12204-ZE1-306	C3 C1	19 17	49 1	15620-ZE6-810 15630-ZE6-810	C2 C2	18 18	11 12		D1 D1	33 33	1 2	28400-ZE7-003ZB C9 28400-ZE7-003ZC C9	25 25 25	13 13	36101-ZE7-020	D4 D6	36 38	
12205-ZE1-315 12209-ZE6-003	C1 C6	17 22 17	2	15721-ZE7-000	C15	31	1	16953-ZE1-812 16954-ZE1-812	C13 C13		17	28400-ZE7-V11ZB C9 28400-ZE7-V11ZC C9	25 25 26	13 13	36103-ZE1-000	D4 D6	36 38	
12210-Z1V-000 12216-ZE5-300 12251-ZE7-000	C1 C1 C1	17 17 17	3 4 5	16000 16010-zeo-025	C13	29	1	16956-ZE1-811 16957-ZE1-812	C13 C13		18 19	28410-21V-003ZA C10 28410-21V-003ZB C10 28410-2E7-003ZB C8	26 26 24	2	43000			
12311-ZG9-800 12355-Z1V-000	C1 C2	17 17 18	6	16010-ZE0-005 16013-ZE0-005	C13 C13	29 29	23	17000				28410-ZE7-003ZD C8 28420-ZIV-003 C10	24 26	23	43140-Z1V-000 43143-Z1V-000	D3 C3	35 19	
12367-883-003 12372-ZE7-000	C2 C2	18 18	7 8	16015-ZE0-831 16016-ZH7-W01	C13 C13	29 29	4	17210-Z1V-003 17218-888-003	C15 C15	31 31	2 3	28420-ZE7-003 C8	24 24	3 4	43145-ZE7-003	D3	35	
12373-ZE7-000 12391-ZE7-M10	C2 C1	18 17	9 7	16024-ZE1-811 16028-ZE0-005	C13 C13	29 29	67	17220-Z1V-000 17231-Z1V-000	C15 C15	31	4 5		26 24	4	46000			
13000				16045-ZE7-005 16100-Z1V-003	C13 C13	29 29	8 9	17232-891-000 17238-ZE7-710	C15 C15	31 31	6 7	28431-ZH8-801 C10 28433-ZH8-801 C10	26 26	5	46392-sc2-003	D5 D6	37 38	
13010-zl0-003	C4	20	1	16100-Z1V-J71 16124-ZE0-005	C13 C13	29 29	9 10	17239-ZE6-300 17240-ZE6-000	C15 C3	31 19	8 21	28441-896-000 C8 28441-ZH8-801 C10	24 26	6 7				
13010-zl0-004 13011-zl0-003	C4 C4	20 20	1 1	16166-Z1V-003 16166-Z1V-J71	C13 C13	29 29	11 11	17506-ZE7-000 17510-Z1V-010	D1 D1	33 33	3 4	28442-ZH8-003 C10	24 26	7 8		D9	41	
13011-ZL0-004 13012-ZL0-003	C4 C4	20 20	1	16211-ZE7-000 16212-ZE7-M10	C13 C13	29 29	12 13	17516-896-700	D1 D1	33 33	5	28443-896-000 C8 28443-ZH8-801 C10	24 26	8 9	72610-VA4-000 72613-VA4-000	D9 D9	41 41	
13012-ZL0-004 13013-ZL0-003	C4 C4	20 20	1	16220-ZE6-010 16221-ZE7-M11	C13 C13	29 29	14 15		D1 D1	33 33	7	28450-Z1V-000 D2 D3	34 35	7 20	75000			
13013-ZL0-004 13101-Z1T-000	C4 C4 C4	20 20 20	1 2 2	16500-ZE7-W11 16500-ZE7-W31	D6 D4	38 36	1	17532-Z1V-000 17560-Z1V-000 17620-Z1V-000	D1 C3	33 19	9 50 10	28451-ZE7-003 D2 D3	35 34 35	2	75090-VA4-030	D9 D9	41	
13101-ZH8-010 13102-ZE7-020	C4 C4 C4	20 20 20	22	16510-ZE6-000 16511-ZE1-000	C2 C2 C2	18 18 18	13 14 15	17622-888-010 17624-ZE7-000	D1 D1 D1	33 33 33	10 11 12	28461-ZE1-003 C9 C10 28461-ZE7-T00 C8	25 26 24	14 10 9		D9 D9 D3	41 41 35	
13103-ZE7-020 13104-ZE7-020 13111-Z1T-000	C4 C4 C4	20 20 20	23	16512-ZE6-000 16513-ZE1-000 16515-ZE6-010	C2	18 18 18	16	17636-z1v-010	D1	33		28461-2H8-003 C11 28462-21V-801 C11	27 27 27	11	75112-260-000 75113-26-000 75120-VA4-010	D3 D9	35	
13200-z1v-000 13200-z2v-000	C4 C4 C4	20 20 20	3 4 5	16525-ZE6-010 16531-Z1T-000	C2 C2 C2	18 18	17 18 19	18000				28462-287-003 C8 28462-287-V11 C8	24 24 24	10	75120-ZE6-013 75130-VA4-000	D9 D3 D9	41 35 41	
13310-ZE7-641 13310-ZE7-661	C4 C4 C4	20 20 20	6 7	16541-ZE7-000 16551-ZE7-000	C2 D4	18 36	20		C16 C16		2 3	28462-ZH8-003 C11	27		75130-ZE7-000 75132-VA4-000	D3 D9	35 41	
13310-ZE7-681 13310-ZE7-771	C4 C4 C4	20 20	8 9	16555-ZE7-000	D4 D6 D4	38 36	23	18320-Z1V-000 18355-888-810	C16 C16	32	4 5	30000			75133-VA4-000 75140-VA4-020	D9 D9	41 41	
13310-ZE7-U41 13310-ZE7-V20	C5 C5	21 21	14 13	16561-ZE7-020	D6 D4	38 36	3 4	18381-Z1V-000 18381-ZE6-820	C16 C16	32	7 6	30500-Z1V-003 C12 30700-Z1V-003 C12	28 28	2 5	75150-VA3-J01 75182-VA3-J00	D9 D9	41 41	
13331-357-000	D2	34	1		D6	38	4		0.0		5	30701-883-000 D3			75183-VA3-J00	D9	41	

2005.11.10 E

								PART N	Э. II	NDE	Х			E 2
Part Number	Address	Page	Ref.	Part Number	Address	Page	Ref.	Part Number	Addres	ss Page	Ref.	Part Number Address Page Ref.	Part Number	Address Page Ref.
80000					D7	39	27		C11	27	14			
				90551-ZE1-000	C5	21	12	95701-06010-00		37	27			
0103-MG2-000	D1	33	14	90581-Z1V-000	C12	28	_4	05704 0(042 00	D7	39	26			
87000				90601-ZE1-000	C3	19	33 34	95701-06012-08		19	46 11			
0/000				90602-ZE1-000 90653-723-000	C3 D3	19 35	16	95701-08050-00		31 17	12			
7101-z1v-000	D8	40	1	90659-680-013	D4	36	21		C3	19	47			
7114-ZH7-000	D8		11		D6	38	21							
7135-ZE2-020	D8	40		90701-ZE6-000	C3	19	35	96000						
7504-Z1V-000	D8	40		90702-ZE6-000	D3	35	17	0(400 (2050 00	.7	40				
7520-z1v-000 7522-z1v-000	D8 D8	40 40		90741-ZV4-000	C5	21	15	96100-62050-00	03	19	48			
7522-Z1V-800	D8	40						98000						
7524-z1v-000	D8	40	7											
7526-Z1V-000	D8	40		91102-VA4-013	D9	41	19		C1	17	13			
7637-ZM3-800	D8	40	10	91103-VA4-003	D9	41	20	98079-54855	C1	17	13			
90000				91205-Z1V-003 91231-Z1V-003	C3 C3	19 19	36 37	98079-55846 98079-55855	C1 C1	17 17	13 13			
,0000				91251-Z1V-003	C3	19	38	98079-56846	č1	17	13			
0001-ZE1-000	C5	21	10	91252-z1v-003	С3	19	39	98079-56855	C1	17	13			
0003-ZH8-801	C11	27		91301-Z1V-003	C3	19	40	00000						
0010-GE0-710 0012-ZE0-010	D1 C6	33 22		91302-z1v-003	С3	19	41	99000						
0013-883-000	C1	17	8	92000				99004-21002	D8	40	9			
	C3	19						99004-21003	D8	40	9			
	D4	36		92101-06012-0H	C8	24	11	99101-ZH8-0600		30 30	21			
0014-952-000	D6	38 17	18 14	93000				99101-ZH8-0620 99101-ZH8-0650		30 30	21 21			
0014-932-000	C1 C3	19						99101-ZH8-0680		30	21			
	D9	41	16	93500-03006-18	C13	29	20	99204-ZE0-0350		30	22			
0014-z1v-000	D1	33		93500-04008-0A		35	18							
0015-883-000	C12	28			D4	36	22							
0015-ZE5-010	D4 D6	36 38	19 19	93500-05016-0A	D6 C3	38 19	22 42							
0015-ze6-000	D3	35			D4	36	23							
0016-z1v-000	D1	33	17		D6	38	23							
0016-ZE7-WOO	D4	36		93500-05020-0A		37	24							
0017-883-000	D6 C3	38 19		93500-05028-0A	D6	38 37	24 25							
0017-865-000 0018-ZE1-000	L3 D3	35	13			51	ر ے							
0021-VA4-000	D9	41	17	94000										
0022-888-010	C3	19												
0043-ZE6-000	C1	17		94050-06000	C15	31 33	10							
0048-2C3-000 0105-960-003	C1 D9	17 41			D1 D5	55 37	19 26							
0131-ZE1-000	C3	19			D7	39	25							
0201-z1T-000	D2	34	6		С3	19	43							
	D3	35		94102-12800	D3	35	19							
0206-ZE1-000 0300-Z1V-000	C6 C15	22 31	14 9	94103-06000 94251-08000	D1 C3	33 19	20 44							
0343-ZE6-000	C16	32		94301-08140	C3	19								
0401-ZE7-W00	C5	21		94301-10160	C1	17	11							
0409-952-000	D9	41		94401-16150	D9	41	21							
0451-ZE1-000	C3	19												
0452-166-600 0452-187-000	C3 C3	19 19												
0455-896-700	D1	33		95002-02080	D1	33	21							
0501-952-010	D9	41	18	95002-70000	D1	33	22							
0505-MCT-000	D5	37	29	95701-06008-00	C9	25	12							

PART NAME INDEX

F 1

Part name	Address	Page R	ef.	Part name Address	Page	Ref.	Part name Ad	ldress	Page	Re
E A J			-	CARBURETOR ASSY C13	29	9	[E]			-
	D/	74	2	CASE COMP., AIR CLEANER C15	31	4		c15	71	
RM, GOVERNOR	D6	36 38	2	CASE COMP., RECOIL STARTER ···· C8 C10	24 26	2	ELEMENT, AIR CLEANER E-RING, 10MM		31 35	
RM, VALVE ROCKER ·····		22	4	CHAMBER SET, FLOAT ····· C13	29	2 4	EXTENSION, OIL FILLER		18	
RRESTER KIT, SPARK ·····		32	1	CHOKE SET C13	29	8				
RRESTER, SPARK ·····	···· C16	32	5	CLAMP, BRAKE PIPE ····· D5 D6	37 38	28 17	[F]			
[В]				CLAMP, PIPE ····· D5	37	29	FAN, COOLING	D2	34	
				, D7	39	27	FILTER, BREATHER	C2	18	
ARREL ASSY., CYLINDER ···		18	4	CLIP, GOVERNOR HOLDER ······ C3	19	34	FILTER, OUTER ·····		31	
ASE COMP., BRAKE ······ ASE COMP., HOLDER ······			11 25	CLIP, HIGH TENSION CORD ······ D3 CLIP, PISTON PIN, 18MM ····· C5	35 21	15 12	FLOAT SET		29 34	
EARING, RADIAL BALL, 60/			20	CLIP, TUBE ····· D1	33	15	FLIWHEEL COMF.	02	54	
ARING, RADIAL BALL, 620		41	19			21		D3	35	
EARING, RADIAL BALL, 620			48		47	22	F c 7			
OLT, CONNECTING ROD ····· OLT, DRAIN PLUG ······			10 29	CLIP, VALVE GUIDE ······ C1 CLIP, WIRE HARNESS ····· D4	17 36	21	E G J			
DLT, FLANGE, 6MM ·····			12	D6	38	21	GASKET SET	C13	29	
LT, FLANGE, 6X10		37	27	COIL ASSY., IGNITION ····· C12	28	2	GASKET, CYLINDER HEAD	C1	17	
	D7		26	COLLAR B, AIR CLEANER ······ C15	31	8	GASKET, MUFFLER	C16	32	
DLT, FLANGE, 6X12	C1 C3	17 19	8 46	COLLAR COMP., TANK ····· D1 COLLAR, AIR CLEANER ····· C15	33 31	8	GAUGE COMP., OIL LEVEL	C2	18	
	65		51	COLLAR, EXTENSION ······ C3	19	21	GAUGE, FUEL LEVEL		33	
	D4		18	COLLAR, FAN ····· D9	41	1	GEAR, DRIVEN	С3	19	
	D6		18 14	COLLAR, STOPPER ····· D4 D6	36 38	13 12	GOVERNOR ASSY GRIP, STARTER	C2	18 24	
DLT, FLANGE, 6X14	C1 C3		26	COLLAR, TANK SET DI	33	7	GRIP, STARTER	C11	24	
	D9		16	CONTROL ASSY.	36	1	GROMMET, AIR CLEANER ·····		31	
DLT, FLANGE, 6X20			28	_		7	GUIDE, ÉX. VALVE		17	
)LT, FLANGE, 6X23 ••••••)LT, FLANGE, 6X28 ••••••		35 28	13 3	D6 CONTROL COMPD4	38 36	1	GUIDE, IN. VALVE GUIDE, RATCHET		17 26	
DLT, FLANGE, 6X32		19	27	D6	38	6	GUIDE, RAICHEI	CIU	20	
LT, FLANGE, 6X35	••••• C15	31	11	CORD, STOP SWITCH D4	36	15	СНЭ			
DLT, FLANGE, 6X47			16		70	16		~ 4	47	
DLT, FLANGE, 6X8 ·····	ся с11		12 14	D6	38	14 15	HEAD COMP., CYLINDER HOLDER ASSY., BLADE		17 41	
)LT, FLANGE, 8X50			12	COVER COMP., BREATHER ····· C2	18	6	HOLDER COMP., BLADE		41	
, ,	С3	19	47	COVER COMP., FAN C12	28	1	HOLDER, CABLE	D4	36	
OLT, GOVERNOR ARM ••••••			19	COVER, AIR CLEANER ······ C15	31	5		D6	38	
LT, HEX., 10X25	D6		19 22	COVER, HEAD C1 CRANKSHAFT COMP C4	17 20	6	HOLDER, GOVERNOR WEIGHT HOLDER, STOP SWITCH CORD		18 36	
LT, HEX., 6X12	···· C8		11	CRANKSHALL CONF.	20	6	HOEDER, STOP SWITCH CORD	D4	38	
)LT, PIVOT, 8MM	C6		13			7				
LT, SPECIAL, 6MM ·····			17			8	[I]			
)LT, STUD, 6X109)LT, STUD, 6X85		17 17	9 10	С5	21	13	INSULATOR, CARBURETOR	c13	29	
DLT, TANK STAY			17		21	14	INSUEATOR, CARDORETOR	015	27	
AKÉ COMP.	•••• D3	35	10	CUSHION, RR. FENDER ····· D1	33	14	[J]			
	D9	41	6					c1/	70	
JSH, BLADE HOLDER •••••• JSH, BRAKE HOLDER ••••••		41 41	11	[D]			JET SET, PILOT, JET, MAIN,		30 30	
Silly DRAKE HOEDER				DISK COMP., DRIVEN ····· D9	41	13		014	50	
ГСЭ				DISK, BRAKE ····· D9	41	8	[К]			
MOUAET ACCY	<u>c</u> (22	2	DISK, DRIVE D9	41	9 11		N 2	7/	
AMSHAFT ASSY AM COMP., BRAKE		22 35	2	DOWEĹ PIN, 10X16 C1 DOWEL PIN, 8X14 C3	17 19	45	KEY, SPECIAL WOODRUFF, 25X18	D2 D3	34 35	
			10	DOWEL PIN, 8X9 D3	35	17	KEY, SPECIAL, 16X15		21	
AP ASSY., FUEL TANK •••••		55					KLI, JELCIAL, IOAIJ			

44 L

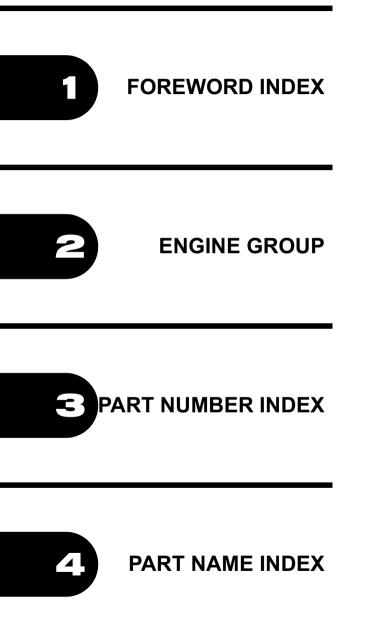
PART NAME INDEX

F	2

Part name Ad	dress	Page	Ref.	Part name Address	Page Ref.	Part name Ad	ldress	Page	Re
NOB, RECOIL STARTER ·····	C9 C10	25 26	14 10	PIN, PISTON	20 3 20 2 22 6	SCREW, PAN, 5X28 SCREW, RECESSED, 5X28		37 36 38	2
[L]				PLATE ASSY., BALL CONTROL D9 PLATE A, GUIDE C3	41 5 19 49	SCREW, SETTING SCREW, THROTTLE STOP	C11	27 29	1
ABEL, CAUTION ·····	D8	40	5	PLATE COMP., BALL CONTROL D9 PLATE, FRICTION	41 12 42 5	SEAL, VALVE STEM	C6	22 19	2
ABEL, E-SPEC ·····	D8	40	2	C10	26 5	SHAFT, GOVERNOR ARM	C2	18	
ABEL, WARNING ·····	C13	40 29	11 16	PLATE, GOVERNOR SHAFT HOLDER ·· C2 PLATE, GUIDE ····· C2	18 18 18 5	SHAFT, GOVERNOR HOLDER	C2	18 18	
IFTER, VALVE	C6	22	5	PLATE, LEVER SETTING C13 PLATE, PUSH ROD GUIDE C6	29 17 22 12	SPACER COMP., CARBURETOR SPONGE, FUEL CAP BREATHER		29 33	
С М Э				PLUG, SPARK ····· C1 PROTECTOR COMP., MUFFLER ····· C16	17 13 32 4	SPRING, BRAKE SPRING, BRAKE HOLDER	D3	35 41	
ARK		40	10	PROTECTOR, CONTROL ····· D4	36 12	SPRING, BRAKE RETURN ·····	D3	35	
ARK A, COMBINATION ·····ARK B, COMBINATION ·····	D8 D8	40 40	4 8	D6 PULLEY COMP., STARTER ····· D2	38 11 34 3	SPRING, CLUTCH SPRING, CLUTCH RETURN		41 41	
ARK, ÉMBLEM ·····ARK, FUEL COCK CAUTION ·····		40 40	1 7	D3	7 35 2	SPRING, COCK LEVER ······ SPRING, CONTROL ADJUSTING ·····	C13	29 36	
ARK, MANUFACTURER ·····	D8	40	3		20		D6	38	
JFFLER COMP	016	32	3	PULLEY, RECOIL STARTER ······ C8	24 3	SPRING, FRICTION	C10	24 26	
E N J				E R J		SPRING, GOVERNOR ·····	D4 D6	36 38	
ZZLE, MAIN ·····		29 31	11 9	RATCHET, STARTER ····· C8 C10	24 4 26 4	SPRING, LEVER	D4 D6	36 38	
JT, FLANGE, 6MM ·····	C15	31	10	REEL, RECOIL STARTER C10	26 3	SPRING, RECOIL STARTER	C8	24	
	D1 D5	33 37	19 26	RETAINER COMP., BALL D9 RETAINER, IN. VALVE SPRING C6	41 7 22 11	SPRING, RETURN		26 24	
JT, PIVOT ADJUSTING	D7 C6	39 22	25 14	RING SET, PISTON ····· C4 ROD ASSY., CONNECTING ····· C4	20 1 20 4	SPRING, SWITCH CONTROL	C10 D3	26 35	
UT, SELF-LOCK, 6MM ······		32 34	8	ROD, CHOKE D4	36 8 38 7	SPRING, THROTTLE RETURN		36 38	
JI, SPECIAL, 14MM	D2 D3	35	14	ROD, GOVERNOR ····· D4	36 3	SPRING, VALVE	C6	22	
ГОЈ				D6 ROD, PUSH C6	38 3 22 3	SPRING, WEIGHT RETURN ······ STARTER ASSY., RECOIL ······		22 24	
IL SEAL, 12X20X6.5	63	19	36	ROD, THROTTLE RETURN ······ D3 ROPE, RECOIL STARTER ····· C8	35 7 24 10		C9 C10	25 26	
IL SEAL, 25X38X7	СЗ	19	38	, C11	27 12	STAY COMP., TANK	C3	19	
IL SEAL, 25.4X40X7 IL SEAL, 6X11X4	СЗ	19 19	39 37	RUBBER B, TANK MOUNTING •••••• D1 RUBBER, OIL RETURN •••••• C2	33 6 18 10	STRAINER, FUEL SWITCH ASSY., ENGINE STOP		33 35	
-RING, 22.1X2.2		19 19	40 41	RUBBER, SUPPORTER ····· D1 RUBBER, TANK MOUNTING ····· D1	33 1 33 9		D4 D6	36 38	
[P]				RUBBER, TANK SETTING D1	33 3	ГТЭ			
ACKING, BREATHER COVER	62	18	9	E S J		TANK COMP., FUEL	Б 1	33	
ACKING, CARBURETOR	C13	29	15	SCREW SET ····· C13	29 7	TUBE, BREATHER	C15	31	
ACKING, FUEL CAP ·····		33 29	12 19	SCREW SET, DRAIN ····· C13 SCREW SET, PILOT ····· C13	29 6 29 5	TUBE, FUEL	D1	33	
ACKING, HEAD COVER ·····ACKING, INSULATOR ·····		17 29	7 13	SCREW, PAN, 3X6 C13 SCREW, PAN, 4X8 D3	29 20 35 18	СVЭ			
ACKING, OIL PAN	C2	18	3	D4	36 22 38 22	VALVE SET, FLOAT		29	
ACKING, PROTECTOR	C2	32 18	2	D6 SCREW, PAN, 5x16 ····· C3	19 42	VALVE, BREATHER VALVE, EX	C6	18 22	
IN, GOVERNOR WEIGHT	C2	18	2 16	D4 D6	36 23 38 23	VALVE, IN	C6	22	
2IN, LOCK, 2.0		19	35	SCREW, PAN, 5X20 D5	37 24				

45

		PART NAM	E INDE	X		Ĺ	F 3
Part name Address	Page Ref.	Part name	Address	Page Ref.	Part name	Address	Page Ref.
C W D							
L W J WASHER, 10MM	41 23 19 32 19 33 35 19 19 43 28 4 33 20 33 18 41 18 19 31 21 11 19 30 18 14 40 9						





February 05,2006

н	HONDA POWER PRODUCTS			RTS CATALOGU			CODE		BOOKLET TYPE	13Z1V402
POV	VER PRO	DUCTS						E NO.	MICRO- FICHE	13Z1V4EB/FB
				Honda Motor Co., Ltd.	. Service D	ivision				
			PART	S CATALOGUE - C	ORREC	CTED	PAR CATAL(TIT	OGUE		GXV160H2
					Printed i	in Japan	NEWS	S NO.		001
Block No.	Ref. No.	Note	Part No.	Description	Reqd. QTY GXV 160 H2	Serial	No.		Parts	catalogue code
E-14	3		16013-ZE0-005	FLOAT SET	1			A1S, A1SA, <i>I</i> T1AH	A14, N1, N1F, N15, N4	, N45, N5M, N55, SFL, SFL1, SFY, SFY1
				(CARBURETOR NO.)	1	E	BE66J A	C12, C14, N	5, N6, SFC	
				(CARBURETOR NO.)	1	E	BE66M A	N6S		
		A	16013-Z0S-B01	(CARBURETOR NO.)	1	BE66NA -		C12, C14, N	5, N6, N6S, SFC	
	8		16045-ZE7-005	CHOKE SET	1			A1S, A1SA, <i>I</i> T1AH	A14, N1, N1F, N15, N4	, N45, N5M, N55, SFL, SFL1, SFY, SFY1
				(CARBURETOR NO.)	1	E	BE66J A	C12, C14, N	5, N6, SFC	
				(CARBURETOR NO.)	1	E	BE66M A	N6S		
		A	16044-ZE0-005	(CARBURETOR NO.)	1	BE66NA -		C12, C14, N	5, N6, N6S, SFC	
	11	L	16166-Z1V-003	NOZZLE, MAIN	1			A1S, A1SA, <i>I</i>	A14, N1, N1F, N15, N4	, N45, N55, SFL, SFL1, SFY, SFY1, T1AH
				(CARBURETOR NO.)	1	E	BE66J A	C12, C14, N	5, N6, N6S, SFC	
		Т	16166-Z1V-J71		1			N5M		

PARTS CATALOGUE NEWS

NO. · 13Z	111402				Reqd. QTY			
Block Ref. No. No.		Note	Part No.	Description	GXV 160 H2	Serial No.	Parts catalogue code	
				(CARBURETOR NO.)	1	BE66M A BE66M A	N6S	
		Α	16166-Z1V-801	(CARBURETOR NO.)	1	BE66N A	C12, C14, N5, N6, N6S, SFC	
	21	К	99101-ZH8-0600	JET, MAIN, #60	(1)		A1S, A1SA, A14, N1, N1F, N15, N4, N45, N55, SFL, SFL1, SFY, SFY1, T1A	
				(CARBURETOR NO.)	(1)	BE66J A	C12, C14, N5, N6, N6S, SFC	
			99101-ZH8-0650	JET, MAIN, #65	1		A1S, A1SA, A14, N1, N1F, N15, N4, N45, N55, SFL, SFL1, SFY, SFY1, T1A	
				(CARBURETOR NO.)	1	BE66J A	C12, C14, N5, N6, N6S, SFC	
					(1)		N5M	
				(CARBURETOR NO.)	(1)	BE66M A	N6S	
				(CARBURETOR NO.)	(1)	BE66N A	C12, C14, N5, N6, SFC	
		Α	99101-ZH8-0680	JET, MAIN, #68 (CARBURETOR NO.)	1	BE66M A	NGS	
				(CARBURETOR NO.)	1	BE66N A	C12, C14, N5, N6, SFC	

February 19, 2006

HONDA	PARTS CATALOGUE NEWS	CODE NO.	BOOKLET TYPE	13Z1V402
POWER PRODUCTS			MICRO- FICHE	13Z1V4EB/FB
	Honda Motor Co., Ltd. Service Division			
		PARTS CATALOGUE TITLE		GXV160H2
	Printed in Japan	NEWS NO.		002

GXV160H2-N4C TYPE sales information

NOTE: This Parts Catalogue News explains only the parts of the different model that are produced to conform to addition of the GXV160H2-N4C type.

As for the parts not listed on this Parts Catalogue News, use the parts of the GXV160H2-N4 type.

• Models,parts catalogue codes and applicable serial numbers

Model	Туре		Parts catalogue type	Applicable engine serial No.	Applicable carburetor identification No.
GXV160H2	N4	Base type	N4	GJAAH-1000001~ 9999999	BE66J A
GAVIOUHZ	N4C	Additional type	N4C	GJAAH-1000001~	BE66N A

Features of each	type	Base type Additional type			
	Model	GXV160H2			
Specifications	Туре	N4	N4C		
	22mm Ø Straight				
	22.2mm Ø Straight				
	25.4mm Ø Straight (Flat key-way)	•	•		
Crankshaft	25.4mm Ø Straight				
	17mm Ø Stepped thread				
	20mm Ø Stepped thread				
	23mm Ø Tapered				
Flywheel brake					

NOTE A:PART NO. CHANGE D:NEWLY PROVIDED E:PART NO. DELETION K:REQUIRED NO. CORRECTION L:APPLICATION SERIAL NO. CORRECTION T:APPLICATION CORRECTION Z:REMARKS CHANGE

PARTS CATALOGUE NEWS

JUNNU 132				Regd. QTY		
Block No.	Ref. No.	Part No.	Description	GXV 160 H2	Base Part No.	Parts catalogue code
E-3	1	11300-Z1V-406	PAN ASSY., OIL	1	11300-Z1V-000	
	4		BARREL ASSY., CYLINDER	(0)	12000-ZE7-405	
E-14	3	16013-ZOS-B01	FLOAT SET	1	16013-ZE0-005	
	8	16044-ZE0-005	CHOKE SET	1	16045-ZE7-005	
	9	16100-Z1V-801	CARBURETOR ASSY. (BE66N A)	1	16100-Z1V-003	
	11	16166-Z1V-801	NOZZLE, MAIN	1	16166-Z1V-003	
	21	99101-ZH8-0680	JET, MAIN, #68	1	99101-ZH8-0650	
E-28	2		LABEL, E-SPEC (15.5X27.5)	0	87135-ZE2-020	
	5		LABEL, CAUTION	0	87522-Z1V-000	
	6		LABEL, CAUTION (CHINESE)	0	87522-Z1V-800	
	10		MARK (C-TICK)	0	87637-ZM3-800	
	11	87114-ZH7-000	LABEL, WARNING (NOT CERTIFIED FOR SALE)	1		

May 29,2006

нс	HONDA POWER PRODUCTS			PARTS CATALOGUE NEWS				BOOKLET TYPE	13Z1V402
				(13 CAIALUGI		13	CODE NO.	MICRO- FICHE	13Z1V4EB/FB
				Honda Motor Co., Ltd.	Service Divis	sion			
			PART	S CATALOGUE - C	ORRECT	ED	PARTS CATALOGUE NEWS		GXV160H2
					Printed in J	apan	NEWS NO.		003
					Regd. QTY				
Block No.	Ref. No.	Note	Part No.	Description	GXV 160 H2	Serial	No.	Parts	catalogue code
E-3	1	E	11300-Z1V-000	*PARTS NO. DELETION	112				
		Т	11300-Z1V-406	PAN ASSY., OIL	1		A1S, A1SA,	A14, C12, C14, N1, N1	IF, N15, N4, N4C, N45, N5, N55, N6, T1AH
	2	Е	11300-Z1V-800	*PARTS NO. DELETION					
		D	11300-Z1V-407	PAN ASSY., OIL	1		N6S, SFC, S	FL, SFL1, SFY1	

September 10,2006

HONDA	PARTS CATALOG		CODE NO.	BOOKLET TYPE	13Z1V402
POWER PRODUCTS				MICRO- FICHE	13Z1V4EB/FB
	Honda Motor Co., L	td. Service Division			
	PARTS CATALOGUE -	PARTS CATALOGUE NEWS	G	XV160H2	
		Printed in Japan	NEWS NO.		004
		Reqd. QTY			
Block Ref. Note P No. No. Note P	art No. Description	GXV Serial 160 H2	No.	Parts catal	ogue code
E-40 BLADE	HOLDER				
ILLUSTRATION	CORRECTED			Sec. 14	
				1	
	₩ ^{TP}	2- - - - - - - - - - - - - -			1∨0Е4900В

October 01,2006

HONDA	IONDA PARTS CATALOGUE NEWS		CODE NO.	BOOKLET TYPE	13Z1V402
POWER PRODUCTS				MICRO- FICHE	13Z1V4EB/FB
	Honda Motor	Co., Ltd. Service Division			
	PARTS CATALOGU	IE - CORRECTED	PARTS CATALOGUE NEWS		GXV160H2
		Printed in Japan	NEWS NO.		005
		Regd. QTY			
Block Ref. Note F No. No. Note F	Part No. Description	GXV Serial 160 H2	No.	Parts c	catalogue code
E-28 LABEL/	/T00L				
	7-ZM3-800 *PARTS NO. DELETION -				8 21V0E2800C

January 28,2007

нс	HONDA		TS CATALOGU			CODE NO.	BOOKLET TYPE	13Z1V402	
POW	/ER PRO	DUCTS					CODE NO.	MICRO- FICHE	13Z1V4EB/FB
				Honda Motor Co., Ltd.	Service Div	vision			
			PART	S CATALOGUE - CO	ORREC ⁻	TED	PARTS CATALOGUE NEWS		GXV160H2
					Printed in	Japan	NEWS NO.		006
					Pord OTV				
Block No.	Ref. No.	Note	Part No.	Description	Reqd. QTY GXV 160 H2	Serial	No.	Parts	catalogue code
E-3	4	T	12000-Z1V-000	BARREL ASSY., CYLINDER	1		A1S, A1SA, A	A14	
		Т	12000-Z2J-000		1		N1, N1F, N1	5, N4, N45, N5M, N55,	SFL, SFL1, SFY, SFY1, T1AH

----- C12, C14, SFC 12000-Z1V-405 1 1

N4C, N5, N6, N6S

___ ____

NOTE A: PART NO. CHANGE D: NEWLY PROVIDED E: PART NO. DELETION K: REQUIRED NO. CORRECTION L: APPLICATION SERIAL NO. CORRECTION T: APPLICATION CORRECTION Z: REMARKS CHANGE

D

D

12000-Z2J-405

April 02,2007

нс	HONDA POWER PRODUCTS			PARTS CATALOGUE NEWS			BOOKLET TYPE	13Z1V402
						CODE NO.	MICRO- FICHE	13Z1V4EB/FB
				Honda Motor Co., Ltd.	Service Division			
			PART	S CATALOGUE - C	ORRECTED	PARTS CATALOGUE NEWS		GXV160H2
					Printed in Japan	NEWS NO.		007
					Regd. QTY			
Block No.	Ref. No.	Note	Part No.	Description		ial No.	Parts	catalogue code
E-14	8	E	16044-ZE0-005	*PARTS NO. DELETION	112			
		D	16045-Z1V-G01	CHOKE SET	1	N4C		
				(CARBURETOR NO.)	1 BE66N A	C12, C14, M	N5, N6, N6S, SFC	

April 22,2007

HC	HONDA POWER PRODUCTS			RTS CATALOO		=WS	CODE NO.	BOOKLET TYPE	13Z1V402	
POW	VER PRO	DUCTS						MICRO- FICHE	13Z1V4EB/FB	
				Honda Motor Co., I	td. Service	Division				
			PARTS CATALOGUE - CORRECTED					≣	GXV160H2	
					Printed	d in Japan	NEWS NO.		008	
					Reqd. QTY					
Block No.	Ref. No.	Note	Part No.	Description	GXV 160 H2	Serial	No.	Parts o	catalogue code	
E-7	1		13010-ZL0-003	RING SET, PISTON (STD.) (TEIKOP			A1S, A1S T1AH	SA, A14, N1, N1F, N15, N4	N45, N5M, N55, SFL, SFL1, SFY, SFY1	
					1	1	1250645 C12, C14	I, N4C, N5, N6, N6S, SFC		
			13010-ZL0-004	RING SET, PISTON (STD.) (NIPPO	DN) 1		A1S, A1S T1AH	SA, A14, N1, N1F, N15, N4	, N45, N5M, N55, SFL, SFL1, SFY, SFY1	
					1	1	250645 C12, C14	I, N4C, N5, N6, N6S, SFC		
			13011-ZL0-003	RING SET, PISTON (0.25) (TEIKO)	(U) (1)		A1S, A1S T1AH	GA, A14, N1, N1F, N15, N4	, N45, N5M, N55, SFL, SFL1, SFY, SFY1	
					(1)	1	1250645 C12, C14	I, N4C, N5, N6, N6S, SFC		
			13011-ZL0-004	RING SET, PISTON (0.25) (NIPP(DN) (1)		A1S, A15 T1AH	A1S, A1SA, A14, N1, N1F, N15, N4, N45, N5M, N55, SFL, SFL1, SFY, T1AH		
					(1)	1	250645 C12, C14	I, N4C, N5, N6, N6S, SFC		

PARTS CATALOGUE NEWS

Block No.	Ref. No.	Note	Part No.	Description	Reqd. QTY GXV 160 H2	Serial No.	Parts catalogue code
			13012-ZL0-003	RING SET, PISTON (0.50) (TEIKOKU)	(1)		A1S, A1SA, A14, N1, N1F, N15, N4, N45, N5M, N55, SFL, SFL1, SFY, SFY T1AH
					(1)	1250645	C12, C14, N4C, N5, N6, N6S, SFC
			13012-ZL0-004	RING SET, PISTON (0.50) (NIPPON)	(1)		A1S, A1SA, A14, N1, N1F, N15, N4, N45, N5M, N55, SFL, SFL1, SFY, SFY T1AH
					(1)	1250645	C12, C14, N4C, N5, N6, N6S, SFC
			13013-ZL0-003	RING SET, PISTON (0.75) (TEIKOKU)	(1)		A1S, A1SA, A14, N1, N1F, N15, N4, N45, N5M, N55, SFL, SFL1, SFY, SFY T1AH
					(1)	1250645	C12, C14, N4C, N5, N6, N6S, SFC
			13013-ZL0-004	RING SET, PISTON (0.75) (NIPPON)	(1)		A1S, A1SA, A14, N1, N1F, N15, N4, N45, N5M, N55, SFL, SFL1, SFY, SFY T1AH
					(1)	1250645	C12, C14, N4C, N5, N6, N6S, SFC
		A	13010-Z4K-004	RING SET, PISTON (STD.) (TEIKOKU)	1	1250646	C12, C14, N4C, N5, N6, N6S, SFC
		Α	13010-Z4P-003	RING SET, PISTON (STD.) (RIKEN)	1	1250646	C12, C14, N4C, N5, N6, N6S, SFC
		A	13011-Z4K-004	RING SET, PISTON (0.25) (TEIKOKU)	(1)	1250646	C12, C14, N4C, N5, N6, N6S, SFC
		A	13011-Z4P-003	RING SET, PISTON (0.25) (RIKEN)	(1)	1250646	C12, C14, N4C, N5, N6, N6S, SFC
		Α	13012-Z4K-004	RING SET, PISTON (0.50) (TEIKOKU)	(1)	1250646	C12, C14, N4C, N5, N6, N6S, SFC
		A	13012-Z4P-003	RING SET, PISTON (0.50)(RIKEN)	(1)	1250646	C12, C14, N4C, N5, N6, N6S, SFC
		A	13013-Z4K-004	RING SET, PISTON (0.75) (TEIKOKU)	(1)	1250646	C12, C14, N4C, N5, N6, N6S, SFC
		A	13013-Z4P-003	RING SET, PISTON (0.75)(RIKEN)	(1)	1250646	C12, C14, N4C, N5, N6, N6S, SFC
	2		13101-ZH8-010	PISTON (STD.)	1		A1S, A1SA, A14, N1, N1F, N15, N4, N45, N5M, N55, SFL, SFL1, SFY, SFY T1AH
					1	1250645	C12, C14, N4C, N5, N6, N6S, SFC

PARTS CATALOGUE NEWS

Block	Pof				Reqd. QTY		
No.	Ref. No.	Note	Part No.	Description	GXV 160 H2	Serial No.	Parts catalogue code
			13101-Z1T-000	PISTON (STD.)(JIALING-HONDA).	1		A1S, A1SA, A14, N1, N1F, N15, N4, N45, N5M, N55, SFL, SFL1, SFY, SFY1 T1AH
					1	1250645	C12, C14, N4C, N5, N6, N6S, SFC
			13102-ZE7-020	PISTON (0.25)	(1)		A1S, A1SA, A14, N1, N1F, N15, N4, N45, N5M, N55, SFL, SFL1, SFY, SFY1 T1AH
					(1)	1250645	C12, C14, N4C, N5, N6, N6S, SFC
			13103-ZE7-020	PISTON (0.50)	(1)		A1S, A1SA, A14, N1, N1F, N15, N4, N45, N5M, N55, SFL, SFL1, SFY, SFY1 T1AH
					(1)	1250645	C12, C14, N4C, N5, N6, N6S, SFC
			13104-ZE7-020	PISTON (0.75)	(1)		A1S, A1SA, A14, N1, N1F, N15, N4, N45, N5M, N55, SFL, SFL1, SFY, SFY1 T1AH
					(1)	1250645	C12, C14, N4C, N5, N6, N6S, SFC
		Α	13101-ZH8-020	PISTON (STD.)	1	1250646	C12, C14, N4C, N5, N6, N6S, SFC
		Α	13101-Z1T-010	PISTON (STD.)(JIALING-HONDA) .	1	1250646	C12, C14, N4C, N5, N6, N6S, SFC
		Α	13102-ZH8-020	PISTON (0.25)	1	1250646	C12, C14, N4C, N5, N6, N6S, SFC
		A	13103-ZH8-020	PISTON (0.50)	1	1250646	C12, C14, N4C, N5, N6, N6S, SFC
		A	13104-ZH8-020	PISTON (0.75)	1	1250646	C12, C14, N4C, N5, N6, N6S, SFC
-12	2		30500-Z1V-003	COIL ASSY., IGNITION	1		A1S, A1SA, A14, N1, N1F, N15, N4, N45, N5M, N55, SFL, SFL1, SFY, SFY1 T1AH
					1	1224256	C12, C14, N4C, N5, N6, N6S, SFC
		A	30500-Z1V-013		1	1224257	C12, C14, N4C, N5, N6, N6S, SFC

April 29,2007

	POWER PRODUCTS			PARTS CATALOGUE NEWS					BOOKLET TYPE MICRO-	13Z1V402
									FICHE	13Z1V4EB/FB
				Honda Motor Co., Ltd.	Service Di	vision				
			PART	S CATALOGUE - CO	ORRECTED		САТА	ARTS LOGUE EWS		GXV160H2
					Printed ir	n Japan	NEV	VS NO.		009
					Regd. QTY					
Block No.	Ref. No.	Note	Part No.	Description	GXV 160 H2	Seria	l No.		Parts	catalogue code
E-2	8		90013-883-000	BOLT, FLANGE, 6X12(CT200)	H2 3			A1S, A1SA, A T1AH	A14, N1, N1F, N15, N4	, N45, N5M, N55, SFL, SFL1, SFY, SFY1
					3		1206437	C12, C14, N4	4C, N5, N6, N6S, SFC	
		A	90014-952-000	BOLT, FLANGE, 6X14(CT200)	3	1206438		C12, C14, N4	4C, N5, N6, N6S, SFC	
E-3	23		23411-ZE7-000	SHAFT, DRIVE	1			SFL, SFL1, S	SFY1	
					1		1182612	N6S, SFC		
		A	23411-ZE7-010		1	1182613		N6S, SFC		
E-22-1	11	Т	16585-ZE7-000	PROTECTOR, CONTROL	1			A1S, A1SA, A	A14, N1F, N15, N45, N	55
					1	1203638		C14		
	26	T	95701-06010-00	BOLT, FLANGE, 6X10	2			A1S, A1SA, A	A14, N1F, N15, N45, N	55
					2	1203638		C14		
E-28	2	L	87135-ZE2-020	LABEL, E-SPEC (15.5X27.5)	1			A14, N1F, N6	6S, SFL, SFL1, SFY1	
					1		1170174	C12, C14, N1	1, N4, N5, N6, SFC, T1	AH

B00KNo. :13Z1V402

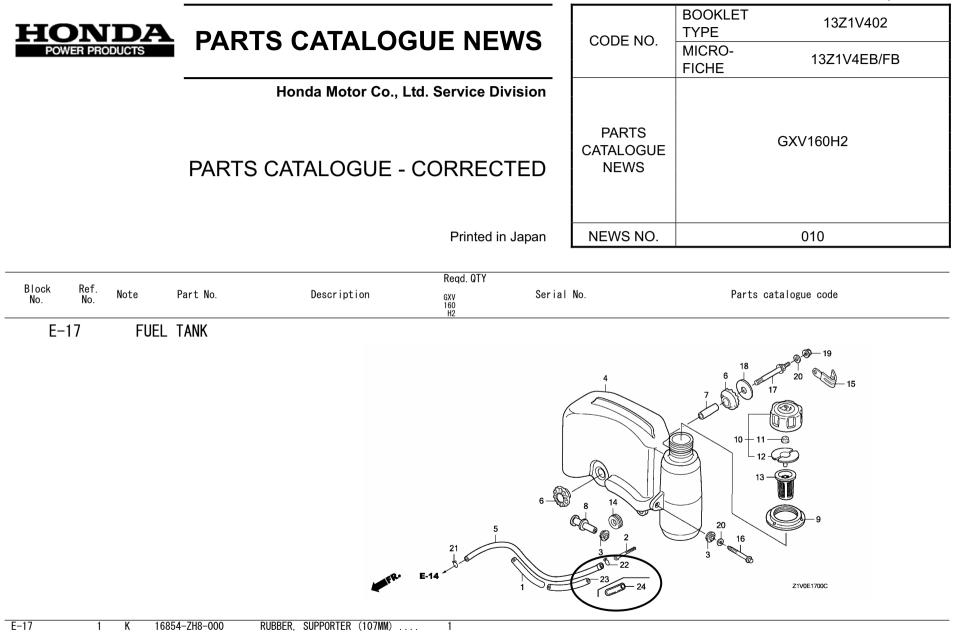
PARTS CATALOGUE NEWS

	10402				Regd. QTY		
Block No.	Ref. No.	Note	Part No.	Description	GXV 160 H2	Serial No.	Parts catalogue code
	5	T	87522-Z1V-000	LABEL, CAUTION	1		A1S, A1SA, A14, C12, C14, N1, N1F, N15, N4, N45, N5, N5M, N55, N6, SFC SFY, T1AH
					1	1192411	N4C
	6	Т	87522-Z1V-800	LABEL, CAUTION (CHINESE)	1		C12, C14, N4, SFC
					1	1192411	N4C
-40	1	L	19512-883-000	COLLAR, FAN	2	1134367	SFL1, SFY1
	2	L	72600-VA4-010	HOLDER ASSY., BLADE	1	1134367	SFL1, SFY1
	3	L	72610-VA4-000	HOLDER COMP., BLADE	1	1134367	SFL1, SFY1
	4	L	72613-VA4-000	BUSH, BLADE HOLDER	2	1134367	SFL1, SFY1
	5	L	75090-VA4-030	PLATE ASSY., BALL CONTROL	1	1134367	SFL1, SFY1
	6	L	75100-VA4-010	BRAKE COMP.	1	1134367	SFL1, SFY1
	7	L	75110-VA4-000	RETAINER COMP., BALL	1	1134367	SFL1, SFY1
	8	L	75120-VA4-010	DISK, BRAKE	1	1134367	SFL1, SFY1
	9	L	75130-VA4-000	DISK, DRIVE	1	1134367	SFL1, SFY1
	10	L	75132-VA4-000	SPRING, BRAKE HOLDER	3	1134367	SFL1, SFY1
	11	L	75133-VA4-000	BUSH, BRAKE HOLDER	3	1134367	SFL1, SFY1
	12	L	75140-VA4-020	PLATE COMP., BALL CONTROL	1	1134367	SFL1, SFY1
	13	L	75150-VA3-J01	DISK COMP., DRIVEN	1	1134367	SFL1, SFY1
	14	L	75182-VA3-J00	SPRING, CLUTCH RETURN (53.0MM)	2	1134367	SFL1, SFY1
	15	L	75183-VA3-J00	SPRING, CLUTCH (36.6MM)	1	1134367	SFL1, SFY1
	16	L	90014-952-000	BOLT, FLANGE, 6X14(CT200)	4	1134367	SFL1, SFY1
	17	L	90021-VA4-000	BOLT, SPECIAL, 6MM	3	1134367	SFL1, SFY1
	18	L	90501-952-010	WASHER, THRUST	1	1134367	SFL1, SFY1
	19	L	91102-VA4-013	BEARING, RADIAL BALL, 6204	1	1134367	SFL1, SFY1
	20	L	91103-VA4-003	BEARING, RADIAL BALL, 60/22	1	1134367	SFL1, SFY1

PARTS CATALOGUE NEWS

			Part No.		Reqd. QTY		
Block No.	Ref. No.	Note		Description	GXV 160 H2	Serial No.	Parts catalogue code
	21	L	94401-16150	KEY, WOODRUFF, 16X15	1	1134367	SFL1, SFY1
	22	L	90105-960-003	BOLT, HEX., 10X25	1	1134367	SFL1, SFY1
	23	L	90409-952-000	WASHER, 10MM	1	1134367	SFL1, SFY1

May 28,2007



NOTE A: PART NO. CHANGE D:NEWLY PROVIDED E: PART NO. DELETION K: REQUIRED NO. CORRECTION L: APPLICATION SERIAL NO. CORRECTION T: APPLICATION CORRECTION Z: REMARKS CHANGE

PARTS CATALOGUE NEWS

Reqd.QTY Block Ref. Note Devet No. Decertification Service No.	Parts catalogue code
No. No. Part No. Description _{GXV} Serial No. H2	
	S, A1SA, A14, N1, N1F, N15, N4, N45, N5M, N55, SFL, SFL1, SFY, SFY1 AH
1 1276790 C12	2, C14, N4C, N5, N6, N6S, SFC
A 17512-ZE7-010 1 1276791 C12	2, C14, N4C, N5, N6, N6S, SFC
	S, A1SA, A14, N1, N1F, N15, N4, N45, N5M, N55, SFL, SFL1, SFY, SFY1 AH
1 1276790 C12	2, C14, N4C, N5, N6, N6S, SFC
24 D 95003-25003-20 TUBE, VINYL, 9X11X30 (95003-25001-10M) 1 1276791 C12	2, C14, N4C, N5, N6, N6S, SFC

June 11, 2007

нс	N	D		PARTS CATALOGU				BOOKLET TYPE	13Z1V402
POW	/ER PRO					CODE NO.	MICRO- FICHE	13Z1V4EB/FB	
	Honda Motor Co., Ltd. Service Division								
	PARTS CATALOGUE - CORRECTED								GXV160H2
					Printed in	i Japan	NEWS NO.		011
					Reqd. QTY				
Block No.	Ref. No.	Note	Part No.	Description	GXV 160 H2	Serial	No.	Parts catalogue code	
E-14	9	L	16100-Z1V-003	CARBURETOR ASSY. (BE66J A)	1		A1S, A1SA, A14, N1, N1F, N15, N4, N45, N55, N6S, SFL, SFL1, SFY, SFY1 T1AH		
					1	1	095195 C12, C14,	N5, N6, SFC	
		Т	16100-Z1V-801	CARBURETOR ASSY. (BE66N A)	1		N4C		
					1	1095196 -	C12, C14,	N5, N6, SFC	

August 12,2007

HONDA POWER PRODUCTS	PARTS CATAL	OGUE NEWS	CODE NO.	BOOKLET TYPE MICRO-	13Z1V402
			FICHE	13Z1V4EB/FB	
	Honda Motor (PARTS CATALOGUE NEWS		GXV160H2	
		Printed in Japan	NEWS NO.		012
Block Ref. Note P No. No. Note	art No. Description	Reqd.QTY GXV Serial 160 H2	No.	Parts c	atalogue code
E-28 LABEL/	TOOL	112			
				5	8 2 IV0E28000

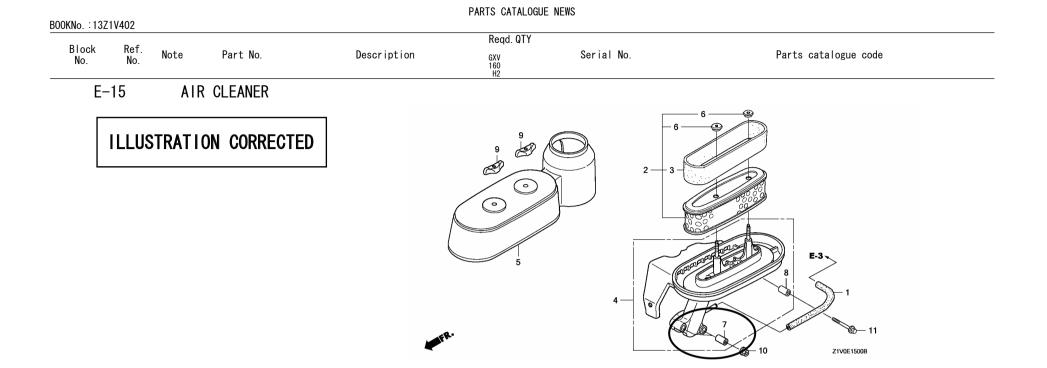
B00KNo. :13Z1V402

					Reqd. QTY		
Block No.	Ref. No.	Note	Part No.	Description	GXV 160 H2	Serial No.	Parts catalogue code
E-28	1	L	87101-Z1V-000	MARK, EMBLEM (GXV160 5.5)	1		A1S, A1SA, A14, N1, N1F, N15, N4, N45, N5M, N55, N6S, SFL, SFL1, SFY SFY1, T1AH
					1	1250645	C12, C14, N4C, N5, N6, SFC
	12	D	87101-Z1V-010	MARK, EMBLEM (GXV160)	1	1240646	C12, C14, N4C, N5, N6, SFC

November 19,2007

HONDA	PARTS CATALOGUE NE	WS	CODE NO.	BOOKLET TYPE	13Z1V402
POWER PRODUCTS				MICRO- FICHE	13Z1V4EB/FB
	Honda Motor Co., Ltd. Service I				
	PARTS CATALOGUE - CORRE	CTED	PARTS CATALOGUE NEWS		GXV160H2
	Printed	in Japan	NEWS NO.		013
	Reqd. QTY				
Block Ref. Note Pa No. No. Note Pa	art No. Description GXV 160 H2	Serial	No.	Parts ca	atalogue code
E-3 CYLIND	ER BARREL				
ILLUSTRATION	CORRECTED $51 + 26 + 4 + 4 + 4 + 4 + 4 + 4 + 4 + 4 + 4 + $	-42 -25 -27 -50 -4 -41 -43 -43 -43 -43 -43 -43 -43 -43 -43 -43 -43 -43 -43 -43 -43 -43 -43 -43 -43 -43 -43 -43 -43 -43 -43 -43 -43 -43 -43 -43 -43 -43 -43 -43 -43 -43 -43 -43 -43 -43 -43 -43 -43 -43 -43 -43 -43 -43 -43 -43 -43 -43 -43 -43 -43 -43 -43 -43 -43 -43 -43 -43 -43 -43 -43 -43 -43 -43 -43 -43 -43 -43 -43 -43 -43 -43 -43 -43 -43 -43 -43 -43 -43 -43 -43 -43 -43 -43 -43 -43 -43 -43 -43 -43 -43 -43 -43 -43 -43 -43 -43 -43 -43 -43 -43 -43 -43 -43 -43 -43 -43 -43 -43 -43 -43 -43 -43 -43 -43 -43 -43 -43 -43 -43 -43 -43 -43 -43 -43 -43 -43 -43 -43 -43 -43 -43 -43 -43 -43 -43 -43 -43 -43 -43 -43 -43 -43 -43 -43 -43 -43 -43 -43 -43 -43 -43 -43 -43 -43 -43 -43 -43 -43 -43 -43 -43 -43 -43 -43 -43 -43 -43 -43 -43 -43 -43 -43 -43 -43 -43 -43 -43 -43 -43 -43 -43 -43 -43 -43 -43 -43 -43 -43 -43 -43 -43 -43 -43 -43 -43 -43 -43 -43 -43 -43 -43 -43 -43 -43 -43 -43 -43 -43 -43 -43 -43 -43 -43 -43 -43 -43 -43 -43 -43 -43 -43 -43 -43 -43 -43 -43 -43 -43 -43 -43 -43 -43 -43 -43 -43 -43 -43 -43 -43 -43 -43 -43 -43 -43 -43 -43 -43 -43 -43 -43 -43 -43 -43 -43 -43 -43 -43 -43 -43 -43 -43 -43 -43 -75 -75 -75 -75 -75 -75 -75 -75 -75 -75 -75 -75 -75 -75 -75 -75 -75 -75 -			19 30 15 15 13 16 31 23 2 36 2 1V0EC300D

00KNo. :13Z1V40)2						
Block R No. I	Ref. No.	Note	Part No.	Description	Reqd. QTY GXV 160 H2	Serial No.	Parts catalogue code
E-14		CAF	RBURETOR		TIL.		
Ι	LUS	TRAT	ION CORRECTE	D	13 (-) (-)		20 17 18 19 9 9 8 2 3 1 6 2 3 2 3 2 3 2 3 2 3 2 3 2 3 2 3 2 3 2 3 2 3 2 3 2 3 2 3 2 3 2 3 2 3 2 3 2 3 2 3 2 3 2 3 2 3 2 3 3 2 3 3 2 3 3 2 3 3 2 3 3 2 3 3 2 3 3 2 3 3 2 3 3 2 3 3 2 3 3 2 3 3 2 3 3 2 3 3 2 3 3 2 3 3 3 2 2 3 3 3 2 2 3 3 3 3 3 3 3 3



November 19,2007

HONDA	PARTS CATALOGUE NEWS	CODE NO.	BOOKLET TYPE	13Z1V402
POWER PRODUCTS			MICRO- FICHE	13Z1V4EB/FB
	Honda Motor Co., Ltd. Service Division			
		PARTS CATALOGUE NEWS		GXV160H2
	Printed in Japan	NEWS NO.		014

GXV160H2-N6W type sales information

- NOTE: This Parts Catalogue News explains only the parts of the different model that are produced to conform to addition of the GXV160H2-N6W type.
 - As for the parts not listed on this Parts Catalogue News, use the parts of the GXV160H2-N6 type.

B00KNo. :13Z1V402

Models,parts catalogue codes and applicable serial numbers

Model	Туре		Parts catalogue type	Applicable engine serial No.	Applicable carburetor identification No.
GXV160H2	N6	Base type	N6	GJAAH-1000001~	BE66J A,BE66N A
GAVIOUNZ	N6W	Additional type	N6W	GJAAH-1000001~	BE66N A

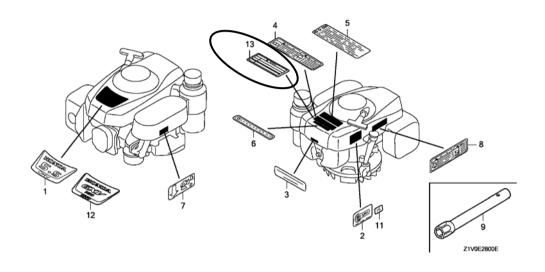
Features of each	type		Base type Additional type		
		Model	GXV	160H2	
Specifications		Туре	N6	N6W	
	22mm Ø Straight		•		
	22.2mm Ø Straight				
	25.4mm Ø Straight (Flat key-way)				
Crankshaft	25.4mm Ø Straight				
	17mm Ø Stepped t	hread			
	20mm Ø Stepped t	hread			
	23mm Ø Tapered				
Flywheel brake					

PARTS CATALOGUE NEWS

B00KNo. :13Z1V402

	D C			Reqd. QTY		
Block No.	Ref. No.	Part No.	Description	GXV	Base Part No.	Parts catalogue code
				160 H2		
E-2	3	12200-ZE7-405	HEAD COMP., CYLINDER	1	12210-Z1V-000	
E-3	4		BARREL ASSY., CYLINDER	(0)	12000-ZE7-405	

E-28 LABEL/TOOL



E-28	5	LABEL, CAUTION	0	87522-Z1V-000
	12 87101-Z1V-020	MARK, EMBLEM (GXV160)	1	87101–Z1V–010
	13 87516-Z1V-800	MARK, OPERATOR CAUTION	1	

December 30, 2007

HON	D		PARTS CATALOGU				CODE NO.		ET 13Z1V402	
	POWER PRODUCTS								MICRO- FICHE	13Z1V4EB/FB
				Honda Motor Co., Ltd.	Service D	Division				
	PARTS CATALOGUE - CORRECTED					CATAL	RTS Logue WS		GXV160H2	
					Printed	in Japan	NEW	S NO.		015
					Reqd. QTY					
Block No.	Ref. No.	Note	Part No.	Description	GXV 160 H2	Serial	No.		F	Parts catalogue code
E-14	21	T	99101-ZH8-0650	JET, MAIN, #65	(1)			N4C, N6W		
				(CARBURETOR NO.)	(1)	BE66M A		N6S		
				(CARBURETOR NO.)	(1)	BE66N A		C12, C14, N	5, N6, SFC	

February 25,2008

HONDA PARTS CATALOGUE NEWS	CODE NO.	BOOKLET 13Z1V402 TYPE
POWER PRODUCTS FAILS CATALOGUL NLVVS	CODE NO.	MICRO- FICHE 13Z1V4EB/FB
Honda Motor Co., Ltd. Service Division		
PARTS CATALOGUE - CORRECTED	PARTS CATALOGUE NEWS	GXV160H2
Printed in Japan	NEWS NO.	016
Reqd.QTY Block Ref. Note Part No. Description GXV Serial No. No. Note Part No. Description H2	No.	Parts catalogue code
E-3 CYLINDER BARREL		
ILLUSTRATION CORRECTED		$ \begin{array}{cccccccccccccccccccccccccccccccccccc$

March 09,2008

HONDA	PARTS CATALOGUE NEWS	CODE NO.	BOOKLET 13Z1V402 TYPE
POWER PRODUCTS			MICRO- FICHE 13Z1V4EB/FB
	Honda Motor Co., Ltd. Service Division		
	PARTS CATALOGUE - CORRECTED	PARTS CATALOGUE NEWS	GXV160H2
	Printed in Japan	NEWS NO.	017
Block Ref. Note I No. No.	Description Reqd.QTY Part No. GXV Serial	No.	Parts catalogue code
E-3 24 Z 23421	-ZE6-000 GEAR, DRIVEN (22T) 1	N6S, SFC, S	FL, SFL1, SFY1
PARTS NAME CORR	ECTED		

April 20,2008

HON		DA		PARTS CATALOGUE NEWS			CODE NO.	BOOKLET TYPE	13Z1V402
POWER PRODUCTS				GAIALUG			MICRO- FICHE	13Z1V4EB/FB	
				Honda Motor Co., L	td. Service Divisio	on			
			PARTS C	ATALOGUE -	CORRECTE	D	PARTS CATALOGUE NEWS		GXV160H2
					Printed in Jap	an	NEWS NO.		018
					Reqd. QTY				
Block No.	Ref. No.	Note	Part No.	Description	GXV 160 H2	Serial	No.	Parts	catalogue code
E-3	3	CYL	INDER BARREL				_		
					26 6 4 38 9 26 50 50 6 4 50 6 50 6 50 6 50 6 50 6 50 6 50 6 50 6 50 6 50 6 50 6 50 6 50 6 50 6 50 6 50 6 50 6 50 6 50 6 50 6 50 6 50 6 50 6 50 6 50 6 50 6 50 6 50 6 50 6 50 6 50 6 50 6 50 7 50 7 50 7 50 7 50 7 50 7 50 7 50 7 50 7 50 7 7 7 7 7 7 7 7 7 7 7 7 7	11 - 41 - C		46 18 17 17 35 32 32 32 39 47	14 34 30 14 30 14 15 13 16 23 2 30 2 14 2 30 2 14 2 30 2 14 2 30 2
E-3	26	K 9	0014-952-000 BOL	T, FLANGE, 6X14(CT200)	. 3				

BOOKNo. : 13Z1V402

	D (Reqd. QTY		
Block No.	Ref. No.	Note	Part No.	Description	GXV 160 H2	Serial No.	Parts catalogue code
	52	D	16576-891-000	HOLDER, CABLE	1		A1S, A1SA, A14, C12, C14, SFC
	53	D	90014-952-000	BOLT, FLANGE, 6X14(CT200)	1		A1S, N1, N1F, N15, N4, N4C, N45, N5, N5M, N55, N6, N6S, N6W, SFL, SFL1 SFY, SFY1, T1AH

June 22, 2008

HON	D		RTS CATALOGU		CODE NO.	BOOKLET TYPE	13Z1V402	
POW	POWER PRODUCTS						MICRO- FICHE	13Z1V4EB/FB
				Honda Motor Co., Ltd.	Service Division			
			PART	S CATALOGUE - C	ORRECTED	PARTS CATALOGUE NEWS	GXV160H2	
					Printed in Japan	NEWS NO.		019
					Reqd. QTY			
Block No.	Ref. No.	Note	Part No.	Description	GXV Serial	No.	Parts	catalogue code
E-14	21	T	99101-ZH8-0600	JET, MAIN, #60	(1)	A1S, A1SA,	A14, N1, N1F, N15, N4	, N45, N55, SFL, SFL1, SFY, SFY1, T1AH
				(CARBURETOR NO.)	(1) E	E66JA C12, C14, N	5, N6, N6S, SFC	

June 22, 2008

HON	D		RTS CATALOGU		CODE NO.	BOOKLET TYPE	13Z1V402	
POW	POWER PRODUCTS						MICRO- FICHE	13Z1V4EB/FB
				Honda Motor Co., Ltd.	Service Division			
			PART	S CATALOGUE - C	ORRECTED	PARTS CATALOGUE NEWS	GXV160H2	
					Printed in Japan	NEWS NO.		019
					Reqd. QTY			
Block No.	Ref. No.	Note	Part No.	Description	GXV Serial	No.	Parts	catalogue code
E-14	21	T	99101-ZH8-0600	JET, MAIN, #60	(1)	A1S, A1SA,	A14, N1, N1F, N15, N4	, N45, N55, SFL, SFL1, SFY, SFY1, T1AH
				(CARBURETOR NO.)	(1) E	E66JA C12, C14, N	5, N6, N6S, SFC	

September 28,2008

HONDA			RTS CATALOGU		CODE NO.	BOOKLET TYPE	13Z1V402		
PO	WER PRO	DUCTS				VO	CODE NO.	MICRO- FICHE	13Z1V4EB/FB
				Honda Motor Co., Ltd.	Service Div	vision			
	PARTS CATALOGUE - CORRECTE					ΓED	PARTS CATALOGUE NEWS	GXV	160H2
					Printed in	Japan	NEWS NO.	C	020
					Regd. QTY				
Block No.	Ref. No.	Note	Part No.	Description	GXV 160 H2	Serial	No.	Parts catalogu	e code
E-14	9	L	16100-Z1V-003	CARBURETOR ASSY. (BE66J A)	<u>H2</u> 1		A1S, A1S	A14, N1, N1F, N15, N4, N45, N55	, SFL, SFL1, SFY, SFY1, T1AH
					1			N5, N6, SFC	
		-			1	1	1189960 N6S		
		Т	16100-Z1V-801	CARBURETOR ASSY. (BE66N A)	1		N4C, N6W		
					1	1000100		N5, N6, SFC	
E-16	2	т	18292-ZE7-M10	PACKING, PROTECTOR	2	1189961 -		A14, C12, C14, N1F, N15, N4, N4	O NAE NEM NEE OFO OFV
E-10	Z	I	18292-2E7-WIU	PAUNING, PROTECTOR	2	1003408 -			u, N43, N3M, N33, SFU, SFT
E-28			87520-Z1V-000			1003406 -	SFL, SFL	3611	
E-28	4	L	87520-219-000	MARK A, COMBINATION (JAPANESE)	1	1	NGS 1000080 SFL, SFL	SEV1	
	5	T	87522-Z1V-000	LABEL, CAUTION	1			A14, C12, C14, N1, N1F, N15, N4	., N45, N5, N5M, N55, N6, SFC
					1	1000081 -	SFL, SFL	SFY1	
					1	1192411 -	N4C		

BOOKNo. :13Z1V402

Block No.	Ref. No.	Note	Part No.	Description	Reqd. QTY GXV 160 H2	Serial No.	Parts catalogue code
	8	L	87526-Z1V-000	MARK B, COMBINATION (JAPANESE)	1		N6S
					1	1000080	SFL, SFL1, SFY1
	11	T	87114-ZH7-000	LABEL, WARNING (NOT CERTIFIED FOR SALE)	1		N4C, N6W
					1	1075235	C12, C14, N5, N6S, SFC
					1	1149398	N6

NovembeNovember 03, 2008

HONDA			RTS CATALOGU		MG	CODE	NO	BOOKLET TYPE	13Z1V402	
POV	VER PRO					vv3		NU.	MICRO- FICHE	13Z1V4EB/FB
	Honda Motor Co., Ltd. Service Division									
PARTS CATALOGUE - CORRECTED								TS DGUE VS	GXV160H2	
					Printed in	n Japan	NEWS	NO.		021
Block No.	Ref. No.	Note	Part No.	Description	Reqd. QTY	Serial	I No.		Parts	catalogue code
E-22	21		90659-680-013	CLIP, WIRE HARNESS	<u>н2</u> 1		N	N1, N4, N5M,	SFL, SFL1, SFY, SF	Y1, T1AH
					1		1446686 N	14C, N5, N6,	N6S, N6W, SFC	
		A	90659-Z1V-003	CLIP, HARNESS	1	1446687	N	14C, N5, N6,	N6S, N6W, SFC	
	28		46392-SC2-003	CLAMP, BRAKE PIPE (GRAY)	1		N	N1, N4, N5M,	SFL, SFL1, SFY, SF	Y1, T1AH
					1		1446521 N	14C, N5, N6,	N6S, N6W	
		A	46392-Z1V-003	CLAMP, HARNESS	1	1446522	N	14C, N5, N6,	N6S, N6W	
E-22-1	21		90659-680-013	CLIP, WIRE HARNESS	1		A	A1S, A1SA, <i>A</i>	14, N1F, N15, N45,	N55
					1		1446686 C	C14		
		A	90659-Z1V-003	CLIP, HARNESS	1	1446687	C	014		

November 24,2008

HONI		D		RTS CATALOGU		=\\\\C	CODE NO.	BOOKLET TYPE	13Z1V402
	POWER PRODUCTS			TS CATALOGU				MICRO- FICHE	13Z1V4EB/FB
				Honda Motor Co., Ltd.	Service I	Division			
			PART	S CATALOGUE - C	PARTS CATALOGUE NEWS	GXV160H2			
					Printed	in Japan	NEWS NO.		022
					Reqd. QTY				
Block No.	Ref. No.	Note	Part No.	Description	GXV 160 H2	Serial	No.	Parts	catalogue code
E-2	5		12251-ZE7-000	GASKET, CYLINDER HEAD	1		A1S, A1SA T1AH	, A14, N1, N1F, N15, N4	., N45, N5M, N55, SFL, SFL1, SFY, SFY1
					1	1	453288 C12, C14,	N4C, N5, N6, N6S, N6W,	SFC
		Α	12251-Z1V-003		1	1453289 -	C12, C14,	N4C, N5, N6, N6S, N6W,	SFC

May 24,2009

			TS CATALOGU			CODE NO.	BOOKLET TYPE	13Z1V402	
POW	POWER PRODUCTS							MICRO- FICHE	13Z1V4EB/FB
	Honda Motor Co., Ltd. Service Division								
	PARTS CATALOGUE - CORRECTED								GXV160H2
					Printed	in Japan	NEWS NO.		023
					Reqd. QTY				
Block No.	Ref. No.	Note	Part No.	Description	GXV 160 H2	Serial	No.	Parts	catalogue code
E-17	15		90010-GE0-710	CLIP, TUBE	1		A1S, A14		
					1	1	494275 C12, C14, S	FC	

July 19,2009

HONDA POWER PRODUCTS			LE PAR	TS CATALOGU	JE NI	EWS	CODE NO.	BOOKLET TYPE MICRO-	13Z1V402 13Z1V4EB/FB	
				Honda Motor Co., Ltd.	Service	Division		FICHE		
			PART	S CATALOGUE - CO	PARTS CATALOGUE NEWS		GXV160H2			
					d in Japan	NEWS NO.		024		
					Dead OTV	,				
Block No.	Ref. No.	Note	Part No.	Description	Reqd. QTY GXV 160 H2	Serial	No.	Parts	catalogue code	
E-11-1	1		28400-Z1V-003ZB	STARTER ASSY., RECOIL *R280*POWER RED	1	1	1510263 N4C, N6W			
					1	1113863 -	N1, N4, SF	FL, SFL1, SFY, SFY1		
					1	1113863 1	1510263 C12, C14,	N5, N6, N6S, SFC		
		Α	28400-Z1V-013ZB	*R280*POWER RED	1	1510264 -	C12, C14,	N4C, N5, N6, N6S, N6V	V, SFC	
	11		28461-ZH8-003	GRIP, STARTER	1	1	1510263 N4C, N6W			
					1	1113863 -	N1, N4, SF	, N4, SFL, SFL1, SFY, SFY1, T1AH		
					1	1113863 1	1510263 C12, C14,	10263 C12, C14, N5, N6, N6S, SFC		
		Α	28461-ZH8-013		1	1510264 -	C12, C14,	N4C, N5, N6, N6S, N6V	V, SFC	